





Home improvement product solutions Available from your local distributors

Decking

Core Deck Core Deck Stop Chamfered Softwood Core Deck Turned Softwood Core Deck Square Softwood Core Deck American Softwood

Iron Deck Bow & Eden	
Iron Deck Tuscany - Arc Black Baluster	
Iron Deck Traditional - Black Baluster	

Contemporary

Clear Deck Softwood	
<u> Modern Deck - Aluminium</u>	

Louvre Deck

NEW	<u>Louvre Deck - Domestic</u>	1
NEW	Louvre Deck - Light Commercial	

Decking Accessories

Porches

These stylish porch canopies and accessories will transform the exterior of any home. They are easy to install, pre-drilled, ready to paint, stain or varnish

Porches & Gallows

How to navigate



Our Outdoor Range

We have designed and developed our range of decking balustrades to perfectly complement both your garden and your home. Designed to work with your decking, the balustrade systems have been created to be easy to install, long lasting, stylish and beautiful.



Core Deck - Turned Softwood



Simple, stylish and robust. Our Stop Chamfered range whilst looking great can also last in any weather. The perfect accompaniment to any garden.



Newel Posts (Treated Pine)



SIZE (mm)

1800 x 63 x 28

2400 x 63 x 28

1800 x 68 x 44

2400 x 68 x 44

63

CODE

DHNEW1.8

DHNEW24

DHU18

DHU24

	,	
DEDST9041P STOP CHAMFERRED TREATED DECK SPINDLE 895 x 41 x 41mm	220	1 1
	455	-
	220	and the
CODE	SIZE (mm)	
DEDST9041P	895 x 41 x 41	

Fixings (Zinc Steel)

TWIST FIXING BRACKET

-	DEP12STCH DECK POST STOP CHAMFERED 1250 x 82 x 82mm
	285
QTY. 1	460

DEP12CB

DECK POST

& BEADED

CHAMFERED

1250 x 82 x 82mm

DEP15CB DEP24CB DECK POST CHAMFERED DECK POST CHAMFERED

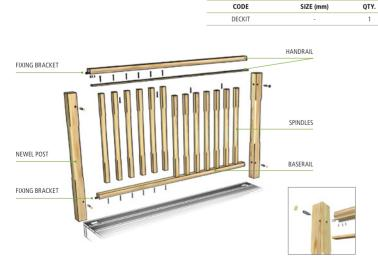
1500

DEP15STCH

1500 x 82 x 82mm

DECK POST STOP CHAMFERED

& BEADED & BEADED 1500 x 82 x 82mm 2400 x 82 x 82mm



QTY.

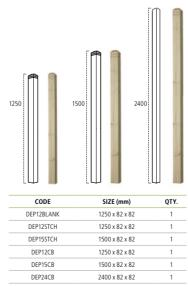
1

1

1

1

DECKIT



Your garden may change with the seasons but our turned decking range remains a timeless classic. It's one of our most versatile designs and works beautifully in gardens of all shapes and sizes.





DHNEW1.8 / DHNEW24 DECKING RAIL 1800 / 2400mm

CODE	SIZE (mm)	QT
DHNEW1.8	1800 x 63 x 28	1
DHNEW24	2400 x 63 x 28	1
DHU18	1800 x 68 x 44	1
DHU24	2400 x 68 x 44	1



240

Spindles (Treated Pine)

DED90


DECKIT

TWIST FIXING BRACKET

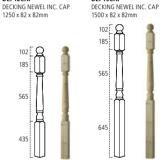
EDWARDIAN

900 x 41 x 41mm

TREATED DECK SPINDLE







DEP15CAP

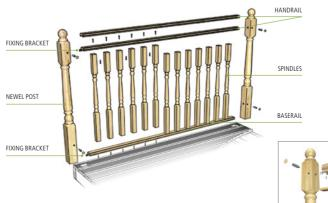
DECKING NEWEL INC. CAP

Newel Posts (Treated Pine)

DEP12CAP

CODE	SIZE (mm)	QTY.
DEP12CAP	1250 x 82 x 82	1
DEP15CAP	1500 x 82 x 82	1





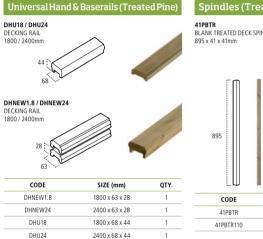


Core Deck - Square Softwood

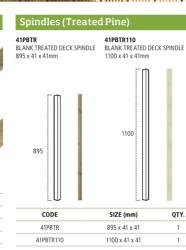


If you're looking for straight forward elegance then our Square softwood range is perfect. Made from high quality pine it combines design and functionality.





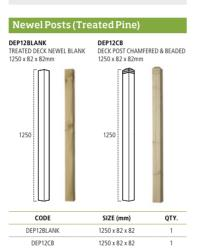
11111



HANDRAIL

SPINDLES

BASERAIL



QTY.

1

1







Recalling the simple utility and rustic appeal of the nineteenth century Shaker style our American range is a perfect combination of durability and colonial heritage.





Capping Rail (Treated Pine)

DCAP18 CLEARVIEW CAPPING RAIL 26 x 80 x 1750mm





Spindles (Treated Pine)

895

DECAM

QTY.

1

QTY.

1

AMERICAN SPINDLE

CODE

DECAM

RAIL FIXING BRACKETS

DCVRB

32 x 32 x 890mm

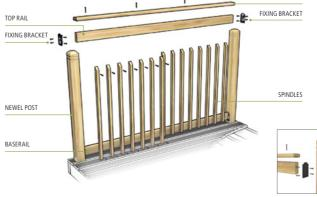


QTY.




SIZE (mm)

32 x 32 x 890





Newel Posts (Treated Pine) DEP12CB DECK POST CHAMFERED & BEADED 1250 x 82 x 82mm



CODE	SIZE (mm)	QTY.
DEP12CB	1250 x 82 x 82	1





Core Deck - American Softwood

FIXING BRACKET

NEWEL POST

FIXING BRACKET



These eye-catching balusters are the perfect way to customise your decking project. Their elegant curves give substance to your balustrade and jet-black finish brings style to your garden.








Capping Rail (Treated Pine)

DCAP18 CLEARVIEW CAPPING RAIL 26 x 80 x 1750mm







Spindles (Aluminium)

DEK-BOW

BOW METAL

820 x 6 x 6mm

(Pack of Five)

DECK BALUSTERS

CODE

DEK-BOW

RAIL FIXING BRACKETS

ALUMINIUM IS BLACK

POWDER COATED.

DCVRB

SIZE (mm)

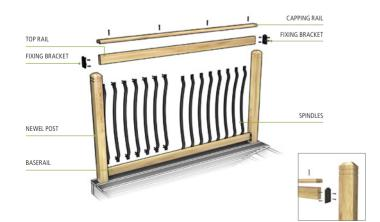
820 x 26 x 6


QTY.

5

OTY.

1 Pair





Newel Posts (Treated Pine)

QTY. DEP12CB 1250 x 82 x 82 1



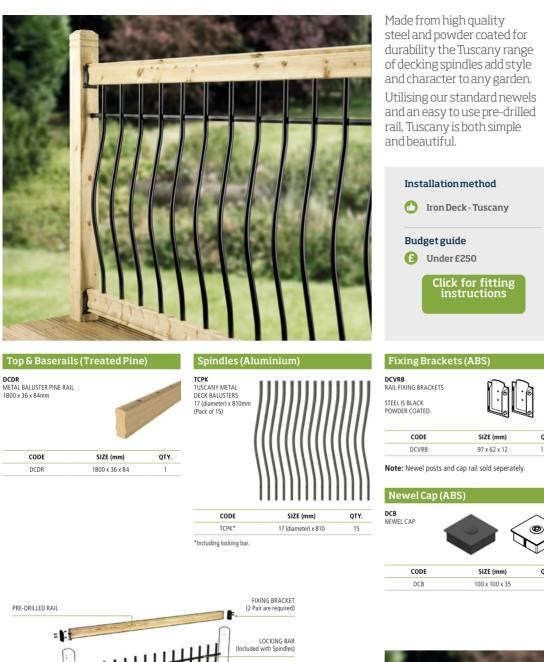
CODE SIZE (mm) QTY. DCB 100 x 100 x 35 1



With the same frame and newels as the Bow range, the Eden spindles give a subtle difference in style. Perfect for the discerning gardener.







Made from high quality powder coated steel these spindles offer strength and style whilst providing a modern look and feel to decking.

A stunning combination of metal and wood. Utilising easy to use rails, the Traditional range combines style and simplicity.



Spindles (Aluminium) Fixing Brackets (ABS) DCVRB RAIL FIXING BRACKETS TCPK TRADITIONAL METAL DECK BALUSTERS STEEL IS BLACK 17 (diameter) x 810mm (Pack of 15) POWDER COATED CODE SIZE (mm) DCVRB 97 x 62 x 12 Note: Newel posts and cap rail sold seperately. Newel Cap (ABS) DCB NEWEL CAP QTY. CODE SIZE (mm) TDPK 17 (diameter) x 810 15

FIXING BRACKET

SPINDLES

PRE-DRILLED RAIL

(2 Pair are required



OTY.

1 Pair

CODE	SIZE (mm)	QTY.
DCB	100 x 100 x 35	1

NEW DCB CAP



SPINDI ES PRE-DRILLED RAIL NEWEL POST (See previous pages for options



OTY.

1 Pair

QTY.

1



PRE-DRILLED RAIL

NEWEL POST

(See previous

pages for options)

= K-1



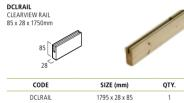
DCLPAN

CLEARVIEW

Softwood blends the natural warmth of quality timber with glass balusters for a deck that blends traditional and modern. The result is a beautifully framed panoramic view of your entire garden.



Top & Baserails (Treated Pine)



Capping Rail (Treated Pine)

HANDRAIL

GLASS PANEL

NEWEL POST

DCAP18 CLEARVIEW CAPPING RAIL 26 x 80 x 1750mm CODE SIZE (mm) QTY. DCAP18 1750 x 80 x 26 1

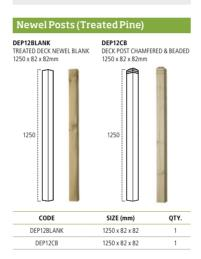


Glass Panels (Tempered Glass)

DCVRB RAIL FIXING BRACKETS SIZE (mm) QTY. CODE 1 Pair DCVRB 97 x 62 x 12

FIXING BRACKET

BASERAIL



The Clear Deck Softwood system can be used with either the Square newel post and end cap or Stop Chamfered newel post.

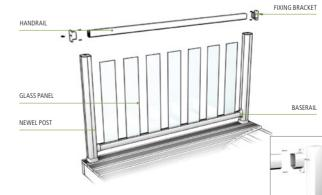


Our low maintenance aluminium extrusion balustrade system boasts zinc brackets and a hardwearing powder coated exterior for an ultra-modern, sleek finish. It's simple to install and can be combined with our other decking ranges for extended flexibility.



SIZE (mm) CODE MTGR 1800 x 55 x 60 1





Glass Panels (Tempered Glass)



820

SIZE (mm) QTY.
8 x 150 x 8	20 7

RAIL BRACKET For use with Alumini

MTNCAP

Fixings

MTRR

(1 Pair with screws)		\$
CODE	SIZE (mm)	QTY.
MTRB	95 x 58 x 40	1 Pair
MTBASE	98 x 98 x 33.5	1

80 x 80 x 50

MINCAP

NEWEL CAP

1

MTRASE

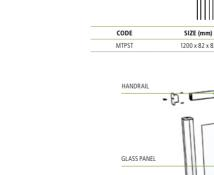
NEWEL BASE

CONNECTOR

The glass panels and aluminium rails can also be used with our softwood newels for a different style. Simply use the appropriate newel post and fixing kit below.

Clear Deck - Softwood Elements CHAMFERED & BEADED 1250 x 82 x 82mm 125 CODE SIZE (mm) QTY. DEP12CB 1250 x 82 x 82 1

DEP12CB DECK POST



12



3x 41PBTR

Ideal for raised decking areas, our Light Commercial Louvre Decking will stand the test of time and bring elegance to any garden. Can be used for raised decks over 600mm high. Installation method Louvre Deck -0 Light Commercial Budget guide (E) Under £250 Click for fitting instructions T Louvre Slats (Treated Pine) Flat Capping Rail (Treated Pine) Newel Posts (Treated Pine) DLPK LOUVRE SLAT DCAPCM DEP15BLANK FLAT CAPPING RAIL TREATED DECK NEWEL BLANK 1800 x 21 x 65mm 2000 x 90 x 21mm 1500 x 82 x 82mm CODE SIZE (mm) QTY. CODE SIZE (mm) QTY. DLPK 1800 x 21 x 65 DCAPCM 2000 x 90 x 21 1 L Rail (Treated Pine) Fixing Bracket (Pack of 2) DCMSB FIXING BRACKET 1800 x 68 x 58mm CODE SIZE (mm) OTY. DEP15BLANK 1500 x 82 x 82 1 SIZE (mm) CODE QTY. DCMSB 100 x 20 x 2.5 1 CODE SIZE (mm) Fixing Battens (Treated Pine) OTY. DCML 1800 x 68 x 58 1 41PBTR110 FIXING BATTENS 1100 x 41 x 41mm HANDRAIL HEIGHT 1100MM FIXING BRACKET 110 L RAIL FLAT CAPPING RAIL FIXING BATTENS 14 LOUVRE STRIPS CODE SIZE (mm) QTY. 41PBTR1100 1100 x 41 x 41 1 NEWEL POST On a 1100mm balustrade we advise: 14x DLPK 2x DCML 1x DCAPCM 2x DCMSB

3x DEP15BLANK 4x 41PBTR1100

DCML L RAIL

OTY.

1

QTY.

1

Fittings and Parts

We provide a wide range of decking fittings and parts. In line with our commitment to quality, all of our components are designed to last.

Fixing Kit

A universal secure fastening solution for decking handrails. Makes fitting a decking handrail to a newel post easier. Use the correct fixing kit for your system.

Caps

Our range of caps are all made to be long lasting and durable. Choose from a range of styles to match your decking.

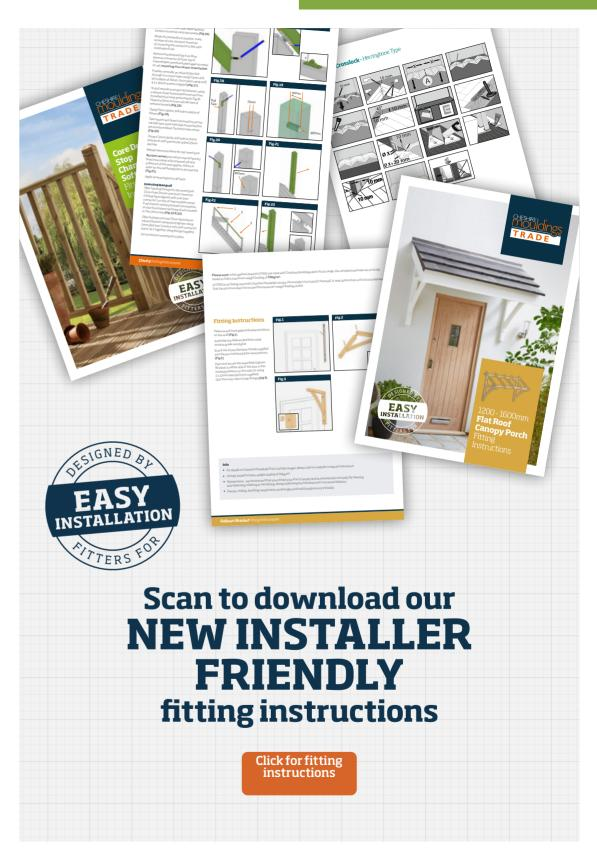
EB ECK BALL CAP	TIMBER / FINISH	CODE	SIZE (mm)	QTY.		TIMBER / FINISH	CODE	SIZE (mm)	QT
	* TREATED PINE	DEB	132 x 85 x 85	1		TREATED PINE	DESUN	1130 x 760 x 38	1
102	* TREATED PINE	DEAC	132 x 84 x 84	1		TREATED PINE	DEHAT	1130 x 760 x 38	1
30	* TREATED PINE	DEPTC	27 x 115 x 115	1	DESUN		DEHAT		
38 EAC ECK ACORN CAP					SUNBURST DECKING PANEL 1130 x 760 x 38mm	(CROSS HATCH DEC 1130 x 760 x 38mm		
128 30 									
27 27 115									
Fixings					Tread Strings				
ECKIT WIST FIXING BRACKET	TIMBER / FINISH	CODE	SIZE (mm)	QTY.		TIMBER / FINISH	CODE	SIZE (mm)	QT
1	ZINC STEEL	DECKIT	-	1		TREATED PINE	DS3	1130 x 760 x 38	1
	ABS	DCVRB	97 x 62 x 12	1 Pair		TREATED PINE	DS5	1135 x 760 x 38	1
					DS5 5 TREAD DECK STRING 245 x 1447mm	1	DS3 3 TREAD DECK STR 245 x 868mm	ING	
CVRB					270		275		
						7			
							995		
7					1655				

Panels and Treads

Decking panels and decking treads are a great solution to add style to your decking area. The decking fence panels work great on their own or with decking spindles.

Cross Hatch Decking Panel Sunburst Decking Panel Pine 3 & 5 Tread Decking Strings

Made using treated pine and allows you to create steps to various levels of decking with great ease. Our decking treads are the foundation for your decking's steps, just use decking boards to complete.



Porches

All our porches and gallow components are manufactured to a high standard and tested by an independent structural engineer.



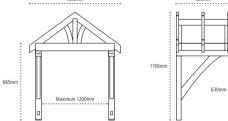
Porch Canopy

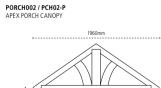
PORCH001 / PCH01-P APEX PORCH CANOPY

PORCH CA	NOPY	TIMBER / FINISH	CODE	SIZE (MM)	QIT	
		PINE	PORCH001	1560 x 1190 x 605	1	
		WHITE PRIMED	PCH01-P	1560 x 1190 x 605	1	
		PINE	PORCH002	1960 x 1305 x 605	1	
		WHITE PRIMED	PCH02-P	1960 x 1305 x 605	1	
1560mm			605mm			

.....

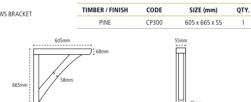
......

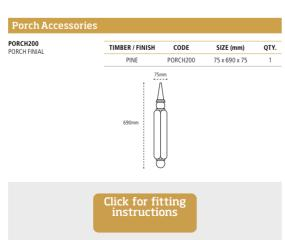








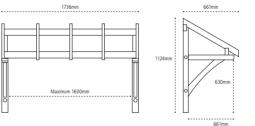






orch Canopy

PORCH003 / PCH03-P FLAT ROOF PORCH CANOPY	TIMBER / FINISH	CODE	SIZE (mm)	QTY.
	PINE	PORCH003	1736 x 1124 x 661	1
	WHITE PRIMED	PCH03-P	1736 x 1124 x 661	1



Click for fitting instructions Side Panel Kits

Pre-drilled ready to screw together, and ready to paint, stain or varnish.



Decking Balustrades - made to last

Regulations & Standards

All of our systems have been independently tested to conform with all the relevant Building Regulations in the UK. The systems all conform to BS6399 - Part 1 1966, Loadings for Buildings, our systems all conform to the latest EU standards. You can be certain when you install or specify Cheshire Moulding Balustrade systems they conform to all the latest standards - for full details please see our trade brochure or website.

Cheshire Moulding are also proud to be full members of the Timber Decking and Cladding Association. This organisation gives expert advice and guidance to ensure high quality decking and associated structures. Our products are also Deck-Mark and Deck-Mark Plus certified to ensure we comply with the latest ISO guidelines.

Cheshire Mouldings also fully support and are able to supply FSC® certified products from responsibly managed forests. We are also able supply PEFC certified products from sustainable forests. Details of which products are certified under each scheme are listed in this brochure. We use FIRA to test our products to the relevant standards.

Timber Pre Treatments

Softwood outdoor balustrade components are treated to make them last for 15 years. They are pressure treated with Celcure AC - 500. Initially, this has a green appearance, but it weathers to a honey brown before eventually fading to grey. It can be painted or stained to match any outdoor colour scheme.

Treatment & Maintenance

All balustrade components should be treated annually with a seal, stain or oil treatment. For all balustrade components, hardwood or softwood, follow carefully the seal, stain or oil recommendations of the manufacturer and test on an off-cut or hidden surface.

Use a cloth, slightly heated water and a mild detergent for items such as glass and alloy posts or rails. Do not polish or employ abrasive cleaners and scourers.

Softwood

As standard, timber decking materials from Cheshire Mouldings are made from softwood Scots Pine. There is a natural tendency as the timber weathers for there to be minor surface checking and splitting, caused by the variation in moisture content and the effects of wetting and drying out. These surface defects do not harm the decking structure.

As with balustrades, decking should have a proprietary clear water repellant, semi-transparent seal or decking oil applied, for the sake of protection and enhancement. Make sure that the decking is dry before you start. Test by sprinkling drops of water over the surface and if the wood does not absorb the moisture let it dry out and retest before carrying out the work.

Note that newly-laid decking should not have any finish applied until it has weathered properly.

Add an end-seal preservative to any surface that has been exposed by drilling or cutting.

Deck-Mark®, Deck-Mark Plus®, Celcure® AC-500.







Cheshire Mouldings Trade don't just have an outstanding range of Decking and Porches, but also offer market leading products in the following areas:

Stairparts

A fabulous range of stair parts to transform any home. With styles and systems from the modern Clarity to the traditional Benchmark our products mix styles and materials to enhance any home.

Mouldings

Updating flooring is one of the easiest ways to give a room a new lease of life. With ranges from laminate to engineered to solid wood we have a perfect solution for every home and budget.

Handy Packs

From PSE to Sawn and Treated wood through to Skirtings and Architraves our Handy Packs come with the Cheshire Mouldings guarantee of quality and durability.

Sheet Materials

From MDF to Hardboard through to Melamine, Plywood, OSB and Chipboard our Sheet Materials range is perfect for any job.

Visit our online planning service to help you and your customers. **cheshiremouldings.co.uk**

Any questions? Please call our technical helpline: Freephone 0800 085 3475

PLAN



Technical Helpline: Freephone 0800 085 3475



Follow us for all the latest news and updates