






Contemporary and traditional stairparts
Available from your local distributors



## Welcome to our **Stairparts Collection**



## How to navigate



## Your guide to the symbols used in this brochure

 $Throughout this guide, you'll \ notice \ symbols \ to \ help \ you \ plan \ a \ project \ based \ on \ difficulty \ level \ and \ budget.$  $The thumb \, symbol \, gives \, you \, an \, idea \, of \, the \, level \, of \, skill \, required \, to \, install \, each \, range. \, One \, thumb \, indicates \, in the end of th$ the easiest items to fit for a competent DIYer. While three thumbs is ideally suited to a skilled tradesman.

The pound symbol shows the estimated cost at Recommended Retail Price for a 12-tread staircase and for a 1.8 metre run of decking. All prices correct at the time of going to print. Prices include VAT.

## Installation guide



Wall mounted handrail Competent DIY'er

00

Benchmark, Clarity, Reflections, Axxys & Iron

000

Continuous

Handrail

Mortise & Tenon Skilled tradesman Competent DIY'er / Skilled tradesman

## **Budget guide**

88 Under £250

8888

£500-£1000 £1500 - £2000

**£** 

**EEE** 

£1000-£1500 £250-£500

 $Please \ note: While \ care is \ taken \ to \ match \ our \ engineered \ timber \ products, timber \ is \ a \ natural \ product \ and \ the \ colour, \ grain \ and \ structure \ can \ vary.$ 

Inspiration Inspiration

## **Clarity**

## The perfect combination of wood and glass

Combining toughened glass panels with classic designed oak handrails and either chrome or nickel panel brackets, the Clarity glass balustrade range makes an incredibly modern staircase whilst providing the illusion of a much larger room.

## We're here to help you

Our team of advisors are there to help and give you peace of mind.

freephone 0800 085 3475













Inspiration









## Reflections

## Traditional oak combined with glass

The Reflections range delivers wonderful aesthetic beauty with functional toughened glass. A modern staircase, with a new over the post design.

## We're here to help you

Our team of advisors are there to help and give you peace of mind.

freephone 0800 085 3475



Inspiration Inspiration

## Iron

## The timeless luxury of classic materials and modern design

In our Iron collection you'll find stair parts that balance the timeless luxury of classic materials such as oak and Iron with versatile modern designs to fit any home. Well engineered and easy to install, these strong staircases can be painted and tailored to complement your decoration.

## We're here to help you

Our team of advisors are there to help and give you peace of mind.

freephone 0800 085 3475











## Spindle Options

# Straight





## Marbury




## Wavy Geo



## **Coming Soon**



Inspiration Inspiration



## **Axxys**<sup>®</sup>II

The height of style, combining traditional timbers with modern elements

An innovative design that combines traditional timbers with modern elements. Classic oak mixed with chrome, will transform your stairs into a feature staircase.

## We're here to help you

Our team of advisors are there to help and give you peace of mind.

freephone 0800 085 3475










Inspiration

## Handrails

## The perfect finishing touch

Our range of wall mounted handrails come with a selection of end caps and brackets, which are the perfect addition to any staircase. Available in three wood finishes for handrails and four finishes of brackets and end caps.

















## Stairklad

## Premium Oak cladding

The perfect solution to transform the look of your existing staircase into an Oak masterpiece. The premium cladding is engineered from the very best kiln dried timbers, ensuring the highest quality standards every time. It's lacquered and easy to install.







Inspiration Inspiration

## **Benchmark**

Stop Chamfered - Oak

From Benchmark Twist through to Stop Chamfered, Turned or Square, the Benchmark range allows you to design the perfect stairs for your home. Benchmark incorporates a full range of spindles and newel posts to suit any home.





## Benchmark

Stop Chamfered - White

White Primed is already primed, so no need to treat and undercoat before painting, saving you time! Available in Stop Chamfered, Turned and Square. Inspiration

## **Benchmark**

Turned - Pine

With a range of pine components from Turned and Stop Chamfered to Edwardian and Barley Twist, the Pine range of Benchmark are perfect for any home.



## Benchmark

Twist - Pine & Oak

The Benchmark Twist design combines both traditional and contemporary styles in one elegant piece of timber, the expertly crafted 90 degree twist design will transform and enhance any staircase.



## **Stairparts**

## Contemporary

Clarity 24 Reflections NEW Ready-to-paint pine now available Iron 28 **NEW** Ready-to-paint pine now available <u>Axxys<sup>®</sup>II</u> Solo 34 Rail in a Box / Wall Mounted Handrails Stairklad 44

## Benchmark


Benchmark Pine Benchmark Hemlock Benchmark Oak Benchmark Twist 62 **NEW** Ready-to-paint pine now available Benchmark White Primed 64


**Warwick** Made to Order

Warwick Oak

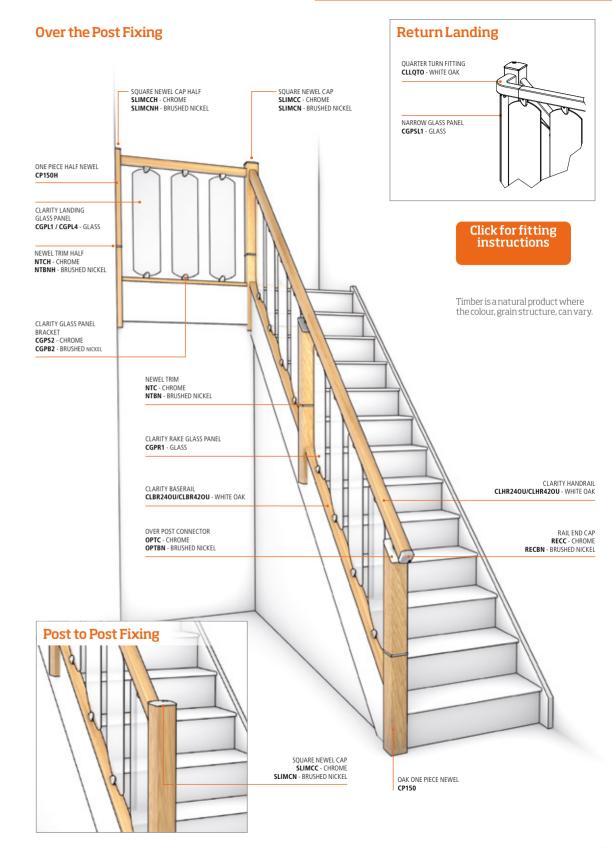


Clarity





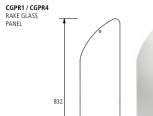




Clarity

## Clarity

## Clarity Glass Panels

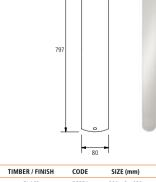


200

CGPL1 / CGPL4 LANDING GLASS PANEL

CGPSL1 GLASS PANEL





TIMBER / FINISH	CODE	SIZE (mm)	QTY.
GLASS	CGPR1	200 x 8 x 832	1
GLASS	CGPR4	200 x 8 x 832	4
GLASS	CGPL1	200 x 8 x 797	1
GLASS	CGPL4	200 x 8 x 797	4
GLASS	CGPSL1	80 x 8 x 797	1

## ALL GLASS MANUFACTURED TO BS EN12150.



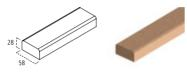
## Clarity Handrails



TIMBER / FINISH	CODE	SIZE (mm)	QTY.
OAK	CLHR240U	2400 x 58 x 60	1
OAK	CLHR420U	4200 x 58 x 60	1

## **Clarity Baserails**

CLBR240U / CLBR420U

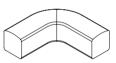


TIMBER / FINISH	CODE	SIZE (mm)	QTY.
OAK	CLBR240U	2400 x 58 x 28	1
OAK	CLBR420U	4200 x 58 x 28	1

## Clarity Level Quarter Turn

CLLQTO CLARITY LEVEL QUARTER TURN

CALL



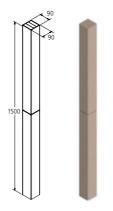


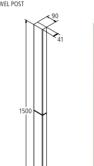
TIMBER / FINISH	CODE	SIZE (mm)	QTY.
OAK	CLLQTO	-	1

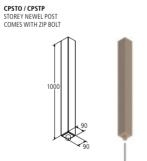
## Newel Posts

CP150 / CP15P NEWEL POST

CP15OH / CP15PH







TIMBER / FINISH	CODE	SIZE (mm)	QTY.
OAK	CP150	90 x 90 x 1500	1
OAK	CP150H	90 x 41 x 1500	1
OAK	CPSTO	90 x 90 x 1000	1

## Any questions? Please call our technical helpline: FIT Freephone 0800 085 3475

Find a comprehensive range of fitting guides at: cheshiremouldings.co.uk

## Over Post Connectors

OPTC / OPTBN OVER POST CONNECTOR



CODE	SIZE (mm)	QTY.
OPTC	-	1
OPTBN	-	1
	OPTC	OPTC -

## Clarity Glass Panels Brackets

CGP GLASS PANEL BRACKETS





TIMBER / FINISH	CODE	SIZE (mm)	QTY.
CHROME	CGPS2	-	2
CHROME	CGPS8	-	8
BRUSHED NICKEL	CGPB2	-	2
BRUSHED NICKEL	CGPB8	-	8

## Rail End Caps

## RECC / RECBN RAIL END CAP





TIMBER / FINISH	CODE	SIZE (mm)	QTY.
CHROME	RECC	-	1
BRUSHED NICKEL	RECBN	-	1



I	0	

TIMBER / FINISH	CODE	SIZE (mm)	QTY.
CHROME	CGPS2	-	2
CHROME	CGPS8	-	8
BRUSHED NICKEL	CGPB2	-	2
BRUSHED NICKEL	CGPB8	-	8

## **Newel Caps**

## SLIMCC / SLIMCN









TIMBER / FINISH	CODE	SIZE (mm)	QTY.
CHROME	SLIMCC	-	1
BRUSHED NICKEL	SLIMCN	-	1
CHROME	SLIMCCH	-	1
BRUSHED NICKEL	SLIMCNH		1

## Newel Trims

NTC / NTBN NEWEL TRIM





NTCH / NTBNH HALF NEWEL TRIM





TIMBER / FINISH	CODE	SIZE (mm)	QTY.
CHROME	NTC	-	1
BRUSHED NICKEL	NTBN	-	1
CHROME	NTCH	-	1
BRUSHED NICKEL	NTBNH	-	1

## Accessories

DWL-SCREW





PRODUCT DESCRIPTION	CODE	QTY.
Handrail Fixing Kit	NEWFIXKIT	1
Double-Ended Screw with Cover Button	DWL-SCREW	1

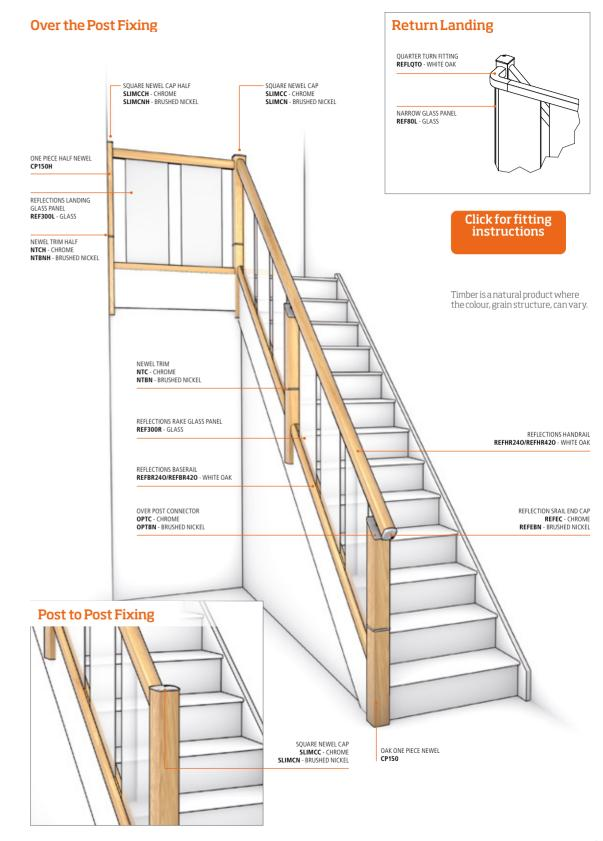













Reflections Reflections

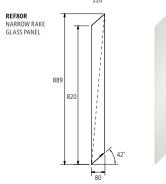
## Reflections Glass Panels







REF300R RAKE GLASS PANEL



TIMBER / FINISH	CODE	SIZE (mm)	QTY.
GLASS	REF300L	220 x 8 x 860	1
GLASS	REF80L	80 x 8 x 860	1
GLASS	REF300R	220 x 8 x 820	1
GLASS	REF80R	80 x 8 x 820	1

ALL GLASS MANUFACTURED TO BS EN12150.

## Reflections Handrails



TIMBER / FINISH	CODE	SIZE (mm)	QTY.
OAK	REFHR240	2400 x 63 x 69	1
OAK	REFHR420	4200 x 63 x 69	1
PINE	REFHR24P	2400 x 63 x 69	1
PINE	REFHR42P	4200 x 63 x 69	1

## Reflections Baserails



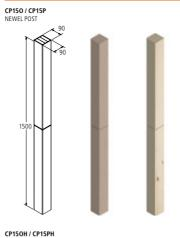
TIMBER / FINISH	CODE	SIZE (mm)	QTY
OAK	REFBR240	2400 x 63 x 50	1
OAK	REFBR420	4200 x 63 x 50	1
PINE	REFBR24P	2400 x 63 x 50	1
PINE	REFBR42P	4200 x 63 x 50	1

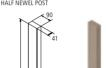
## Reflections Level Quarter Turn

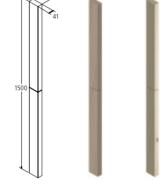


TIMBER / FINISH	CODE	SIZE (mm)	QTY
OAK	REFLQTO		1
DINE	DEFLOTE		1

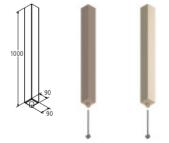
## Newel Posts







CPSTO / CPSTP STOREY NEWEL POST COMES WITH ZIP BOLT



TIMBER / FINISH	CODE	SIZE (mm)	QTY.
OAK	CP150	90 x 90 x 1500	1
OAK	CP150H	90 x 41 x 1500	1
OAK	CPSTO	90 x 90 x 1000	1
PINE	CP15P	90 x 90 x 1500	1
PINE	CP15PH	90 x 41 x 1500	1
PINE	CPSTP	90 x 90 x 1000	1

## Over Post Connectors

## OPTC / OPTBN



CODE	SIZE (mm)	QTY.	
OPTC	-	1	
OPTBN	-	1	
	OPTC	OPTC -	

## Rail End Caps


RECC / RECBN RAIL END CAP



TIMBER / FINISH	CODE	SIZE (mm)	QTY.
CHROME	RECC	-	1
BRUSHED NICKEL	RECBN	-	1

## Newel Caps

## SLIMCC / SLIMCN NEWEL CAP



SLIMCCH / SLIMCNH HALF NEWEL CAP



TIMBER / FINISH	CODE	SIZE (mm)	QTY.
CHROME	SLIMCC	-	1
BRUSHED NICKEL	SLIMCN	-	1
CHROME	SLIMCCH		1
BRUSHED NICKEL	SLIMCNH	-	1

## **Newel Trims**

## NTC / NTBN NEWEL TRIM



NTCH / NTBNH HALF NEWEL TRIM





TIMBER / FINISH	CODE	SIZE (mm)	QTY.
CHROME	NTC	-	1
BRUSHED NICKEL	NTBN	-	1
CHROME	NTCH	-	1
BRUSHED NICKEL	NTBNH	-	1



DWL-SCREW NEWFIXKIT DOWEL SCREW





PRODUCT DESCRIPTION	CODE	QIY.
Handrail Fixing Kit	NEWFIXKIT	1
Double-Ended Screw with Cover Button	DWL-SCREW	1








Any questions? Please call our technical helpline: Freephone 0800 085 3475




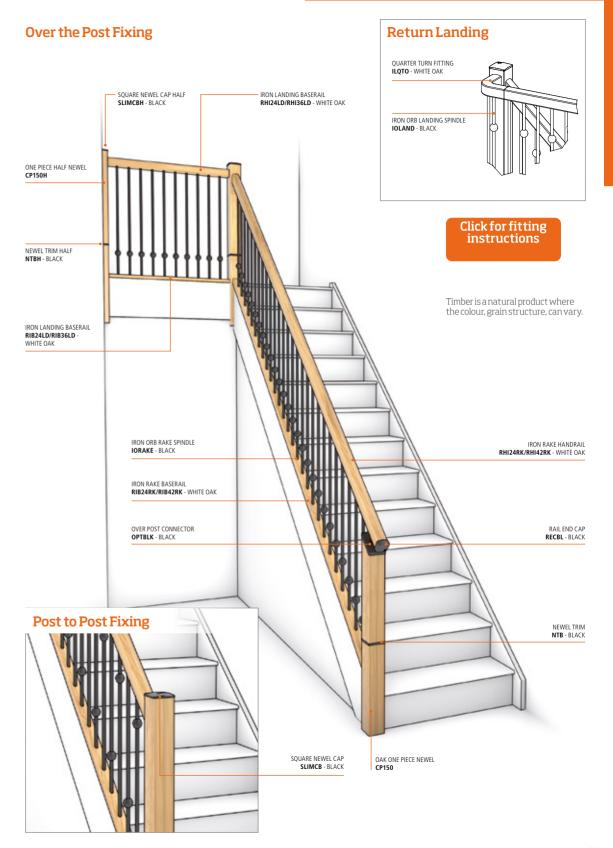




Iron Iron









ISPRAKE IRON RAKE SPINDLE - TUBE

SQRAKE IRON RAKE SPINDLE - TUBE

IRON RAKE SPINDLE - WAVY

805

IORAKE

IRON RAKE SPINDLE - ORB

805

TIMBER / FINISH

IRON

IRON

IRON

IRON

IRON

IRON

IRON

CODE

ISPLAND

SORAKE

SOLAND

ISWRAKE

ISWLAND

IOLAND

ISPLAND
IRON LANDING SPINDLE - TUBE

ISWLAND

IOLAND

IRON LANDING SPINDLE - ORB

SIZE (mm)

14 x 14 x 805 14 x 14 x 855

14 x 14 x 805

14 x 14 x 855

14 x 14 x 805


14 x 14 x 855

14 x 14 x 805

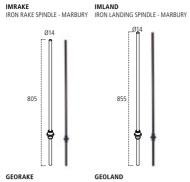
14 x 14 x 855

QTY.

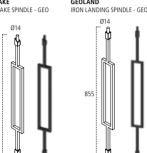
IRON LANDING SPINDLE - WAVY

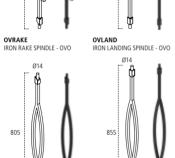




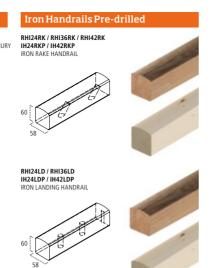








0	-	0	-
TIMBER / FINISH	CODE	SIZE (mm)	QTY.
IRON	IMRAKE	14 x 14 x 805	1
IRON	IMLAND	14 x 14 x 855	1
IRON	OVRAKE	14 x 14 x 855	1
IRON	OVLAND	14 x 14 x 855	1
IRON	GEORAKE	14 x 14 x 855	1
IRON	GEOLAND	14 x 14 x 855	1



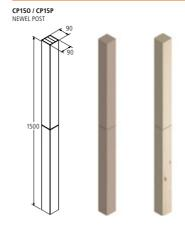
TIMBER / FINISH	CODE	SIZE (mm)	QTY.
OAK	RHI24RK	2400 x 58 x 60	1
OAK	RHI36RK	3600 x 58 x 60	1
OAK	RHI42RK	4200 x 58 x 60	1
OAK	RHI24LD	2400 x 58 x 60	1
OAK	RHI36LD	3600 x 58 x 60	1
PINE	IH24RKP	2400 x 58 x 60	1
PINE	IH42RKP	4200 x 58 x 60	1
PINE	IH24LDP	2400 x 58 x 60	1

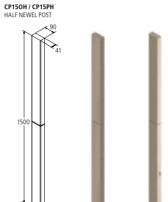




TIMBER / FINISH	CODE	SIZE (mm)	QTY.
OAK	RIB24RK	2400 x 58 x 28	1
OAK	RIB36RK	3600 x 58 x 28	1
OAK	RIB42RK	4200 x 58 x 28	1
OAK	RIB24LD	2400 x 58 x 28	1
OAK	RIB36LD	3600 x 58 x 28	1
PINE	IB24RKP	2400 x 58 x 28	1
PINE	IB42RKP	4200 x 58 x 28	1
PINE	IB24LDP	2400 x 58 x 28	1

## **Newel Posts**







TIMBER / FINISH	CODE	SIZE (mm)	QTY.
OAK	CP150	90 x 90 x 1500	1
OAK	CP150H	90 x 41 x 1500	1
OAK	CPSTO	90 x 90 x 1000	1
PINE	CP15P	90 x 90 x 1500	1
PINE	CP15PH	90 x 41 x 1500	1
PINE	CPSTP	90 x 90 x 1000	1



Visit our online planning service to help you and your customers. cheshiremouldings.co.uk



## IRON LEVEL QUARTER TURN



TIMBER / FINISH	CODE	SIZE (mm)	QTY.
OAK	ILQTO	-	1

## Over Post Connectors



TIMBER / FINISH	CODE	SIZE (mm)	QTY.
BLACK	OPTBLK	-	1

## Iron Rail End Caps

RECBL RAIL END CAP



TIMBER / FINISH	CODE	SIZE (mm)	QTY.
BLACK	RECBL	-	1

## Newel Caps

SLIMCB NEWEL CAP SLIMCBH HALF NEWEL CAP



TIMBER / FINISH	CODE	SIZE (mm)	QTY.
BLACK	SLIMCB	-	1
BLACK	SLIMCBH	-	1

## **Newel Trims**

NTB

NTBH HALF NEWEL TRIM





TIMBER / FINISH	CODE	SIZE (mm)	QTY.
BLACK	NTB	-	1
BLACK	NTBH	-	1

## Accessories

DWL-SCREW DOWEL SCREW

NEWFIXKIT HANDRAIL FIXING KIT





PRODUCT DESCRIPTION	CODE	QTY.
Handrail Fixing Kit	NEWFIXKIT	1
Oouble-Ended Screw with Cover Button	DWL-SCREW	1






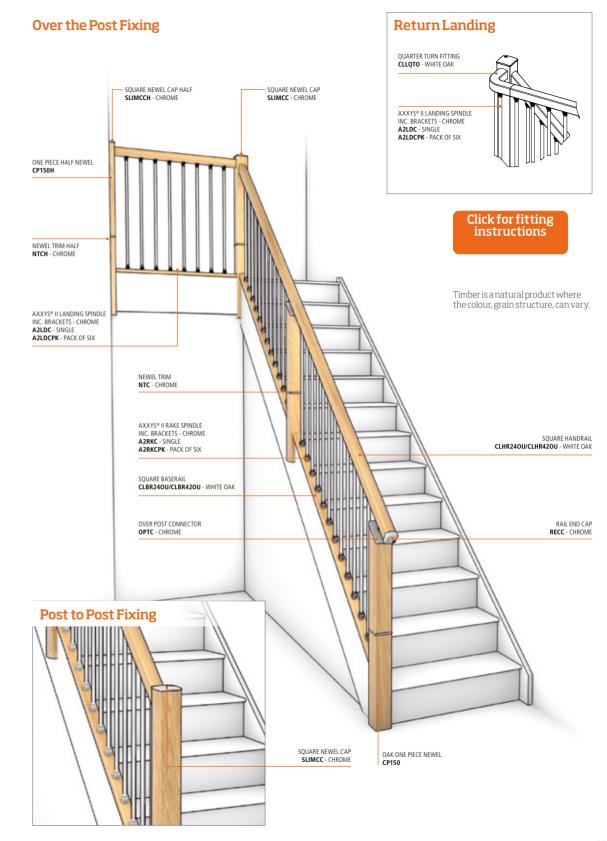




Axxys<sup>®</sup>II Axxys<sup>®</sup>II







**Axxys**®II

## Axxys<sup>®</sup>II

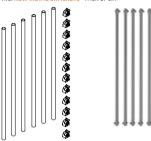
## Axxys® II Spindles inc. New Metal Brackets

A2RKC AXXYS® II RAKE SPINDLE INC. NEW METAL BRACKETS - SINGLE





A2RKCPK
AXXYS® II RAKE SPINDLE
INC. NEW METAL BRACKETS - PACK OF SIX

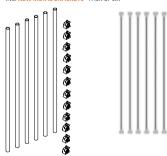


A2LDC

AXXYS® II LANDING SPINDLE
INC. NEW METAL BRACKETS - SINGLE



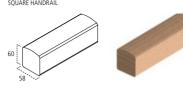
A2LDCPK
AXXYS® II LANDING SPINDLE
INC. NEW METAL BRACKETS - PACK OF SIX




TIMBER / FINISH	CODE	SIZE (mm)	QTY.
CHROME	A2RKC	725 x 19 x 19	1
CHROME	A2RKCPK	725 x 19 x 19	6
CHROME	A2LDC	805 x 19 x 19	1
CHROME	A2LDCPK	805 x 19 x 19	6

## Square Handrails & Baserails

CLHR240U / CLHR420U SQUARE HANDRAIL



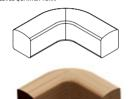
CLBR240U / CLBR420U SQUARE BASERAIL



TIMBER / FINISH	CODE	SIZE (mm)	QTY.
OAK	CLBR240U	2400 x 58 x 28	1
OAK	CLBR420U	4200 x 58 x 28	1
OAK	CLHR240U	2400 x 58 x 60	1
OAK	CLUDADOLL	4200 v 50 v 60	1

## Square Level Quarter Turn

CLLQTO SOUARE LEVEL OUARTER TURN

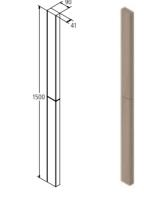


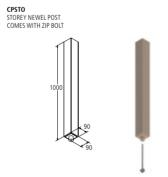
TIMBER / FINISH	CODE	SIZE (mm)	QTY
OAK	CLLQTO	-	1

Newel Posts

CP150 NEWEL POST







TIMBER / FINISH	CODE	SIZE (mm)	QTY.
OAK	CP150	90 x 90 x 1500	1
OAK	CP150H	90 x 41 x 1500	1
OAK	CPSTO	90 x 90 x 1000	1

## Over Post Connectors

OPTC OVER POST CONNECTOR

Rail End Caps

TIMBER / FINISH

CHROME

RECC RAIL END CAP



TIMBER / FINISH	CODE	SIZE (mm)	QTY.
CHROME	OPTC	-	1

CODE

RECC

SIZE (mm)

## Newel Caps

SLIMCC NEWEL CAP

SLIMCCH HALF NEWEL CAP



TIMBER / FINISH	CODE	SIZE (mm)	QTY.
CHROME	SLIMCC	-	1
CHROME	SLIMCCH	-	1

## **Newel Trims**

NTC NEWEL TRIM

NTCH HALF NEWEL TRIM



TIMBER / FINISH	CODE	SIZE (mm)	QTY.
CHROME	NTC	-	1
CHROME	NTCH	-	1



DWL-SCREW

•		1
TION	CODE	ОТ

PRODUCT DESCRIPTION	CODE	QTY.
Handrail Fixing Kit	NEWFIXKIT	1
Double-Ended Screw with Cover Button	DWL-SCREW	1

NEWFIXKIT HANDRAIL FIXING KIT












**PLAN** 

Solo










Solo

## Solo 895mm Spindles

## AXSOLO900 SOLO 895mm SPINDLE




TIMBER / FINISH	CODE	SIZE (mm)	QTY
PINE / CHROME	AXSOLO900PC	895 x 41 x 41	1
OAK / CHROME	AXSOLO9000C	895 x 41 x 41	1
OAK / BRUSHED NICKEL	AXSOLO9000N	895 x 41 x 41	1

## Solo 1100mm Spindles

AXSOLO110 SOLO 1100mm SPINDLE

TIMBER / FINISH

OAK / BRUSHED NICKEL



AXSOLO1100C

AXSOLO1100N 1100 x 41 x 41

1100 x 41 x 41

Solo can be used with Benchmark Stairparts if desired. See pages 48-63 for further details.

## Solo Newel Caps


AXSOLCAPP / AXSOLCAPO / AXSOLCAPON



AXSOLCAPPHALF / AXSOLCAPOHALF / AXSOLCAPONHALF SOLO SQUARE HALF NEWEL CAP



SLIMCC / SLIMCN NEWEL CAP



SLIMCCH / SLIMCNH





TIMBER / FINISH	CODE	SIZE (mm)	QTY.
PINE / CHROME	AXSOLCAPP	110 x 110 x 35	1
PINE / CHROME	AXSOLCAPPHALF	110 x 50 x 35	1
OAK / CHROME	AXSOLCAPO	110 x 110 x 35	1
OAK / CHROME	AXSOLCAPOHALF	110 x 50 x 35	1
OAK / BRUSHED NICKEL	AXSOLCAPON	110 x 110 x 35	1
OAK / BRUSHED NICKEL	AXSOLCAPONHALF	110 x 50 x 35	1
CHROME	SLIMCC	-	1
BRUSHED NICKEL	SLIMCN	-	1
CHROME	SLIMCCH	-	1
BRUSHED NICKEL	SLIMCNH		1





Double-Ended Screw with Cover Button



## Sign up for our NEW Trade App




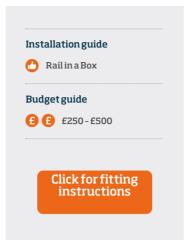
## The App benefits from great features

- Place orders 24/7
- Search, scan and browse products from our full catalogue
- Create favourites and build shopping lists
- \* Check stock levels
- Receive the latest discounts and special promotions
- View your customer specific pricing
- Explore our media library
- All from your mobile or tablet device



Rail in a Box









Findacomprehensiverange of fittingguidesat: cheshiremouldings.co.uk

## Rail In A Box Set

RAIL IN A BOX KIT

Each kit contains 3 x 1.2m Rails, 2 x Intermediate Wall Connectors, 1 x Left Hand Wall Connector and 1 x Right Hand Wall Connector.



TIMBER / FINISH	CODE	SIZE (mm)	QTY.
PINE / CHROME	RBOPC	-	1
PINE / BRUSHED NICKEL	RBOPN	-	1
OAK / CHROME	RBOOC	-	1
OAK / BRUSHED NICKEL	RBOON	-	1



## Handrails

RBHR 1m AXXYS® HANDRAII



TIMBER / FINISH	CODE	SIZE (mm)	QTY.
PINE	RBHR012P	1200 x 54 x 54	1
OAK	RRHR0120	1200 x 54 x 54	1

## **Connector Fittings**

## RBIC / RBICN RAIL IN A BOX INTERMEDIATE CONNECTOR





RBECL / RBECLN RAIL IN A BOX LEFT HAND CONNECTOR






RBECR / RBECRN
RAIL IN A BOX
RIGHT HAND CONNECTOR





TIMBER / FINISH	CODE	SIZE (mm)	QTY.
CHROME	RBIC	-	1
CHROME	RBECL	-	1
CHROME	RBECR	-	1
BRUSHED NICKEL	RBICN	-	1
BRUSHED NICKEL	RBECLN		1
BRUSHED NICKEL	RBECRN		1



Oak & Pine Wall Patrices Available Separately





OAK WALL PATRICE

PINE WALL PATRICE

\*Patrices are unfinished.

## Sign up for our NEW Trade App




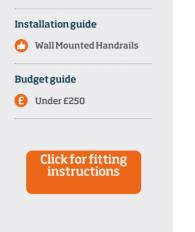
## The App benefits from great features

- Place orders 24/7
- Search, scan and browse products from our full catalogue
- Create favourites and build shopping lists
- \* Check stock levels
- Receive the latest discounts and special promotions
- View your customer specific pricing
- Explore our media library
- \* All from your mobile or tablet device

Wall Mounted Handrails Wall Mounted Handrails















WALL MOUNTED HANDRAIL BRACKET



TIMBER / FINISH	CODE	SIZE (mm)	QTY.	
CHROME	WB1	-	1	
BLACK	WB3	-	1	
22 A SS	W/R/I	_	1	

RBM01 SHORT END CA	<b>Λ</b> P	
7		









TIMBER / FINISH

CHROME

BRASS

BLACK

CHROME

BRASS

RI ACK

CHROME

BRASS


BLACK

RBM03BR

RBM02 MEDIUM END CAP







Filigree End Cap

Filigree End Cap

## Pigs Ear Handrails



TIMBER / FINISH	CODE	SIZE (mm)	QTY.
PINE	HR4.2PIGSEAR	32 x 95 x 4200	1
OAK	PIG-RAIL420	32 x 95 x 4200	1

## Mop Stick Handrails

TM475 MOP STICK HANDRAIL



TIMBER / FINISH	CODE	SIZE (mm)	QTY.
PINE	TM475*	44 x 43 x 4200	5
Sold in bundles of 5.			

## Mop Stick Handrail Fittings

## PMP1 / OMP1



PMP3 / OMP3 UPEASING



TIMBER / FINISH	CODE	DESCRIPTION	QTY.
PINE	PMP1	90° Elbow	1
PINE	PMP2	Overeasing	1
PINE	PMP3	Upeasing	1
OAK	OMP1	90° Elbow	1
OAK	OMP2	Overeasing	1
OAK	OMP3	Upeasing	1

## Axxys® Wall Mounted Handrail Brackets

## AXMWB

AXXYS® WALL MOUNTED HANDRAIL BRACKETS





TIMBER / FINISH	CODE	SIZE (mm)	QTY.
BRUSHED NICKEL	AXMWBB <sup>†</sup>	-	1
CHROME	AXMWBS <sup>†</sup>	-	1

<sup>†</sup> Only for use with the 54mm handrails.

## Axxvs® Rail End Caps



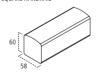




TIMBER / FINISH	CODE	SIZE (mm)	QTY.
BRUSHED NICKEL	AXMWECB <sup>†</sup>	-	1
CHROME	AXMWECS <sup>†</sup>	-	1

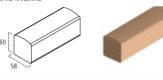
† Only for use with the 54mm handrails.

## CLHR24OU / CLHR42OU SQUARE HANDRAIL



58			
TIMBER / FINISH	CODE	SIZE (mm)	QTY
OAK	CLHR24OU	60 x 58 x 2400	1

## Square Handrails



TIMBER / FINISH	CODE	SIZE (mm)	QTY.
OAK	CLHR240U	60 x 58 x 2400	1
OAK	CLHR42OU	60 x 58 x 4200	1

## Square Wall Mounted Handrail Brackets

## SQUARE WALL MOUNTED HANDRAIL BRACKETS



7	7	7	
TIMBER / FINISH	CODE	SIZE (mm)	QT

TIMBER / FINISH	CODE	SIZE (mm)	QTY.
CHROME	SWBC		1
BRUSHED NICKEL	SWBBN	-	1
BLACK	SWBL	-	1

## Square Rail End Caps

## REC SQUARE RAIL END CAP





TIMBER / FINISH	CODE	SIZE (mm)	QTY.
CHROME	RECC	-	1
BRUSHED NICKEL	RECBN	-	1
BLACK	RECBL	-	1



Click for fitting instructions



## 42

Wall Mounted Handrails

MPR24 / MPR36 / MPR42

WALL MOUNTED HANDRAIL

TIMBER / FINISH

PINE

OAK

OAK

OAK

WHITE PRIMED

WHITE PRIMED

WHITE PRIMED

CODE

MPR24P

MPR36P

MPR42P

MPR240

MPR360

MPR420

MPR24W

MPR36W

SIZE (mm)

54 x 54 x 2400

54 x 54 x 3600

54 x 54 x 4200

54 x 54 x 2400

54 x 54 x 3600

54 x 54 x 4200

54 x 54 x 2400

54 x 54 x 3600

54 x 54 x 4200

QTY.

Stairklad Stairklad



Stairklad has been specifically developed to be used where the end user wants a complete statement change, without all the hassle and work. Manufactured from the very best kiln dried lacquered timber to the highest quality standards, Stairklad is perfect to give any staircase a makeover.









FIT	Findacomprehensiverange of fittingguidesat: cheshiremouldings.co.uk
-----	---







TIMBER / FINISH	CODE	CONTENTS / QTY.	SIZE (mm)
OAK	SCT10-OKIT	1 x Tread 1 x Riser	1000 x 28 x 300 1000 x 9 x 195
OAK	SCT100KIT3PK	3 x Tread 3 x Riser	1000 x 28 x 300 1000 x 9 x 195
OAK	SCT15-0	1 x Tread 1 x Riser	1500 x 28 x 300 1500 x 9 x 195



1 x Tread

1220 x 13 x 200



SCT13-0

TIMBER / FINISH	CODE	CONTENTS / QTY.	SIZE (mm)
OAK	SCBNO	1 x Tread 1 x Riser	1095 x 16.5 x 250

Stairklad String Veneer



TIMBER		CONTENTS	( )
/ FINISH	CODE	/ QTY.	SIZE (mm)
OAK	SCV-4200-0	1	4200 x 0.60 x 255





**Download our NEW INSTALLER FRIENDLY** fitting instructions



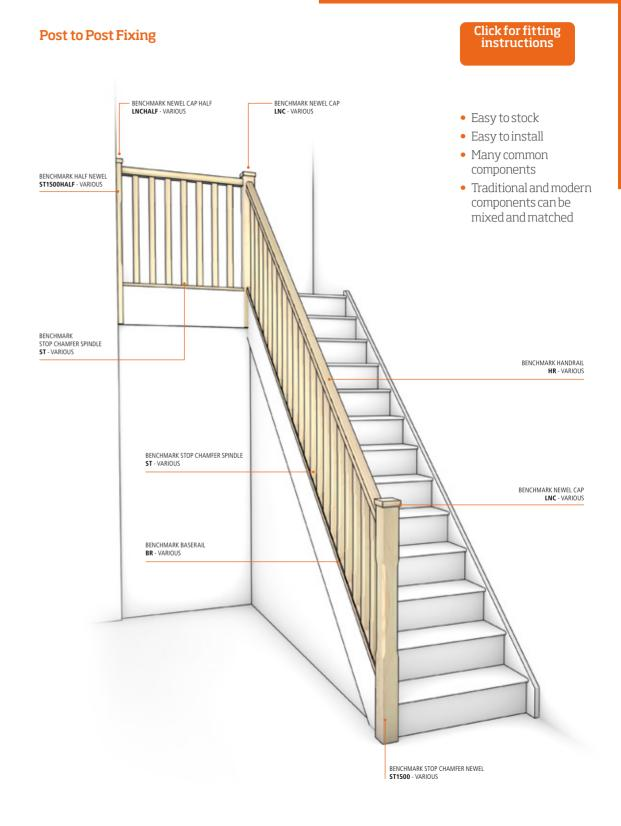
**Benchmark Pine Benchmark Pine** 





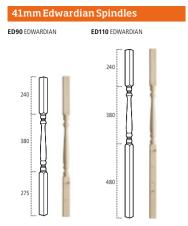


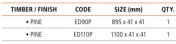
cheshiremouldings.co.uk



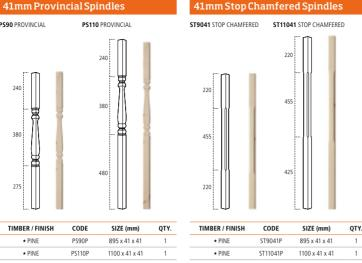
Benchmark Pine


## **Benchmark Pine**

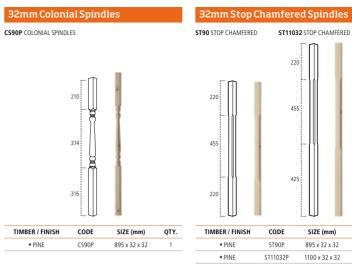





## PS90 PROVINCIAL PS110 PROVINCIAL TIMBER / FINISH




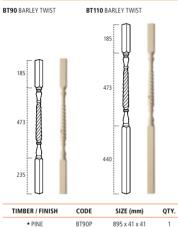










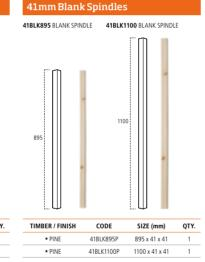


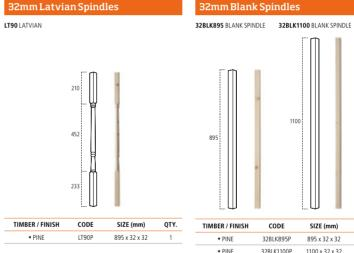
RT110P

1100 x 41 x 41

\* PINE


41mm Barley Twist Spindles







Ball Cap



## Pyramid Cap FNC PYRAMID FNCHALF PYRAMID

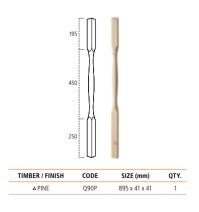




TIMBER / FINISH	CODE	SIZE (mm)	QTY.
* PINE	FNCP	43 x 125 x 125	1
* PINE	FNCPHALF	43 x 125 x 57	1
BLISTER PACKED			
* PINE	BFNCP	43 x 125 x 125	1
* PINE	BFNCPHALF	43 x 125 x 57	1

## 41mm Quays Spindles

Q90 QUAYS











SIZE (mm)

895 x 32 x 32

1100 x 32 x 32



**Benchmark Pine** 

## **Benchmark Pine**

## 41mm Handrails



32mm Handrails

HR2.432 / HR3.632 / HR4.232

HANDRAIL 32mm Groove 2400 / 3600 / 4800mm

TIMBER / FINISH

\* PINE



TIMBER / FINISH	CODE	SIZE (mm)	QTY.
* PINE	HR2.441P	2400 x 56 x 59	1
* PINE	HR3.641P	3600 x 56 x 59	1
* PINE	HR4.241P	4200 x 56 x 59	1

## 41mm Baserails

BR2.441 / BR3.641 / BR4.241 BASERAIL 41mm Groove

32mm Baserails

BR2.432 / BR3.632 / BR4.232

BASERAIL 32mm Groove 2400 / 3600 / 4800mm

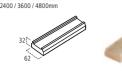
TIMBER / FINISH

\* PINE

\* PINE

\* PINE

\* PINE



TIMBER / FINISH	CODE	SIZE (mm)	QTY.
* PINE	BR2.441P	2400 x 32 x 62	1
* PINE	BR3.641P	3600 x 32 x 62	1
* PINE	BR4.241P	4200 x 32 x 62	1

## Newel Bases



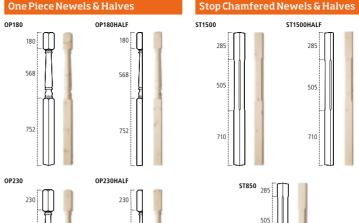


CMB700 NEWEL BAS	
7	700




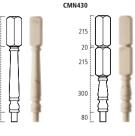














TIMBER / FINISH	CODE	SIZE (mm)	QTY
* PINE	CMN180P	820 x 91 x 91	1
* PINE	CMN202P	595 x 91 x 91	1
* PINE	CMN230P	870 x 91 x 91	1
* PINE	CMN430P	870 x 91 x 91	1
* PINE	NTOP	779 x 78 x 78	1
* PINE	NTVP	1180 x 67 x 67	1

## Low Profile Handrails

LHR2.441 / LHR3.641P / LHR4.241 HANDRAIL 41mm Groove





CODE

HR2.432P

HR3.632P

HR4.232P

SIZE (mm)

2400 x 56 x 59

3600 x 56 x 59

4200 x 56 x 59



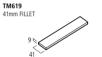
HANDRAIL 32mm Groove 2400 / 3600 / 4800mm





TIMBER / FINISH	CODE	SIZE (mm)	QTY.
* PINE	LHR2.441P	2400 x 41 x 62	1
* PINE	LHR3.641P	3600 x 41 x 62	1
* PINE	LHR4.241P	4200 x 41 x 62	1
* PINE	LHR2.432P	2400 x 41 x 62	1
* PINE	LHR3.632P	3600 x 41 x 62	1
* PINE	I HR4 232P	4200 x 41 x 62	1

## 41mm & 32mm Fillets



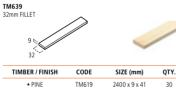


CODE

BR2.432P

BR3.632P

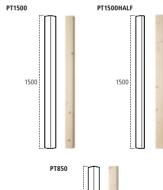
BR4.232P



TM639



TIMBER / FINISH	CODE	SIZE (mm)	QTY.
* PINE	CMB515P	515 x 91 x 91	1
* PINE	CMB615P	615 x 91 x 91	1
* PINE	CMB615PHALF	615 x 91 x 43	1
* PINE	CMB700P	700 x 91 x 91	1
* PINE	CMB915P	915 x 91 x 91	1
* PINE	CMB1500P	1500 x 91 x 91	1
* PINE	CMB2000P	2000 x 91 x 91	1
* PINE	CMB2800P	2800 x 91 x 91	1



CODE

OP180P

OP180PHALF

OP230P

OP230PHALF

Patrice Newels & Halves

SIZE (mm)

1500 x 91 x 91

1500 x 91 x 43

1500 x 91 x 91

1500 x 91 x 43

QTY.

568

TIMBER / FINISH

\* PINE

\* PINE

\* PINE



TIMBER / FINISH	CODE	SIZE (mm)	QTY.
* PINE	PT1500P	1500 x 91 x 91	1
* PINE	PT1500PHALF	1500 x 91 x 41	1
* PINE	PT850P	930 x 91 x 91	1







Visit our online planning service to help you and your customers. cheshiremouldings.co.uk



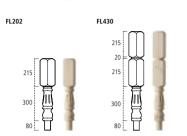
Any questions? Please call our technical helpline: Freephone 0800 085 3475



Find a comprehensive range of fitting guides at: cheshiremouldings.co.uk **Benchmark Pine** 

## **Benchmark Pine**





TIMBER / FINISH	CODE	SIZE (mm)	QTY.
* PINE	FL196P	820 x 91 x 91	1
* PINE	FL196PHALF	820 x 91 x 43	1
* PINE	FL202P	595 x 91 x 91	1
* PINE	FL430P	830 x 91 x 91	1

## LQT11 LEVEL QUARTERTURN



TIMBER / FINISH	CODE	SIZE (mm)	QTY
* PINE	LQT11P	175 x 175 x 56	1

## Level Quarter Turn Cap



Tour days Con	
Tandem Cap	
-	



Т	IMBER / FINISH	CODE	SIZE (mm)	QTY
	* PINE	TC20P	230 x 85 x 56	1

## **Cover Buttons** Level Quarter Turn

COVER BUTTON







PRODUCT DESCRIPTION	CODE	QTY.
Handrail Fixing Kit	NEWFIXKIT	1
Newel Wedge Splitter	WEDGE SPLITTER	1
Double-Ended Screw with Cover Button	DWL-SCREW	1



TIMBER / FINISH
* PINE

## 32mm & 41mm 90° Up Easing

32mm & 41mm Up Easing

VE1232 UP EASING

\* PINE




LIE1///1E

175 x 75 x 56



32mm & 41mm Over Easing



LLOT11P LEVEL QUARTERTURN

1			
TIMBER / FINISH	CODE	SIZE (mm)	QTY
* PINE	LLQT11P	-	1
* PINE	LOE1332P	-	1
+ DINE	10512410		- 1

LUE1232P

111F1241F

\* PINE

\* PINE



1			
TIMBER / FINISH	CODE	SIZE (mm)	QTY.
* PINE	LLQT11P	-	1
* PINE	LOE1332P	-	1
* PINE	LOE1341P	-	1



GF9841 GOOSE NECK - VERTICAL TURN GOOSE NECK - VERTICAL TURN



TIMBER / FINISH	CODE	SIZE (mm)	QTY.
* PINE	GF9832P	590 x 202 x 57	1
* PINE	GF9841P	590 x 202 x 57	1

## Left & Right Hand Volute inc. Up Easing

V30LH LEFT HAND VOLUTE INC. UP EASING

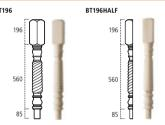
RIGHT HAND VOLUTE

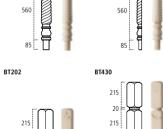




TIMBER / TIMBII	CODE	JIZE (IIIII)	QII.
* PINE	V30LHP	240 x 200 x 57	1
* PINE	V30RHP	240 x 200 x 57	1

## **Barley Twist Newel Turnings**





85 [		80 [	
TIMBER / FINISH	CODE	SIZE (mm)	QTY.
* PINE	BT196P	845 x 91 x 91	1
* PINE	BT196PHALF	845 x 91 x 43	1
* PINE	BT202P	600 x 91 x 91	1
* PINE	BT430P	835 x 91 x 91	1

## Opening Cap





TIMBER / FINISH	CODE	SIZE (mm)	QTY.
* PINE	OC10P	160 x 85 x 56	1

## Sign up for our **NEW Trade App**



## The App benefits from great features

- Place orders 24/7
- Search, scan and browse products from our full catalogue
- \* Create favourites and build shopping lists
- Check stock levels
- Receive the latest discounts and special promotions
- Wiew your customer specific pricing
- Explore our media library
- \* All from your mobile or tablet device








cheshiremouldings.co.uk

Benchmark Hemlock Benchmark Hemlock








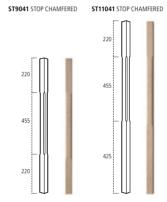


## 41mm Edwardian Spindles



TIMBER / FINISH	CODE	SIZE (mm)	QTY.
* HEMLOCK	ED90H	895 x 41 x 41	1
* HEMLOCK	ED110H	1100 x 41 x 41	1

## 41mm Stop Chamfered Spindles

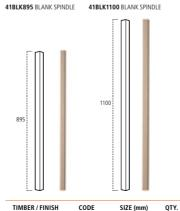


TIMBER / FINISH	CODE	SIZE (mm)	QTY.
* HEMLOCK	ST9041H	895 x 41 x 41	1
* HEMLOCK	ST11041H	1100 x 41 x 41	1

## 41mm Blank Spindles

\* HEMLOCK

★ HEMLOCK



41BLK895H

41BLK1100H

895 x 41 x 41

1100 x 41 x 41

## 41mm Handrails

## HR2.441 / HR3.641 / HR4.241 HANDRAIL 41mm Groove 2400 / 3600 / 4800mm

TIMBER / FINISH	CODE	SIZE (mm)	QTY.
* HEMLOCK	HR2.441H	2400 x 56 x 59	1
* HEMLOCK	HR3.641H	3600 x 56 x 59	1
* HEMLOCK	HR4.241H	4200 x 56 x 59	1

## 41mm Baserails

## BR2.441 / BR3.641 / BR4.241 BASERAIL 41mm Groove 2400 / 3600 / 4800mm



TIMBER / FINISH	CODE	SIZE (mm)	QTY.
* HEMLOCK	BR2.441H	2400 x 32 x 62	1
* HEMLOCK	BR3.641H	3600 x 32 x 62	1
* HEMLOCK	BR4.241H	4200 x 32 x 62	1

## LQT11 LEVEL QUARTERTURN

TIMBER / FINISH	CODE	SIZE (mm)	QTY.
HEMLOCK	LQT11H	175 x 175 x 56	1

## 41mm Up Easing

Level Quarter Turn

## VE1241 UP EASING



TIMBER / FINISH	CODE	SIZE (mm)	QTY.
* HEMLOCK	VE1241H	230 x 80 x 56	1

## 41mm 90° Up Easing

## **UE1441** 90° UP EASING



TIMBER / FINISH	CODE	SIZE (mm)	QTY.
* HEMLOCK	UE1441H	175 x 75 x 56	1

## 41mm Over Easing

OE1341 OVER EASING



TIMBER / FINISH	CODE	SIZE (mm)	QTY.
* HEMLOCK	OE1341H	225 x 80 x 56	1

## 41mm Goose Necks

GF9841 GOOSE NECK - VERTICAL TURN



TIMBER / FINISH	CODE	SIZE (mm)	QTY.
* HEMLOCK	GF9841H	590 x 202 x 57	1

55

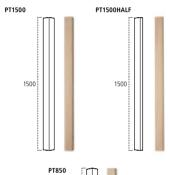
Benchmark Hemlock Benchmark Oak

Click for fitting instructions




TIMBER / FINISH	CODE	SIZE (mm)	QTY.
* HEMLOCK	OP196H	1500 x 91 x 91	1
* HEMLOCK	OP196HHALF	1500 x 91 x 43	1

## Patrice Newels & Halves




TIMBER / FINISH	CODE	SIZE (mm)	QTY.
* HEMLOCK	PT1500H	1500 x 91 x 91	1
* HEMLOCK	PT1500HHALF	1500 x 91 x 41	1

## Stop Chamfered Newels & Halves





TIMBER / FINISH	CODE	SIZE (mm)	QTY.
* HEMLOCK	ST1500H	1500 x 91 x 91	1
* HEMLOCK	ST1500HHALF	1500 x 91 x 41	1
* HEMLOCK	ST850H	850 x 91 x 91	1



TIMBER / FINISH	CODE	SIZE (mm)	QTY.
* HEMLOCK	CMB615H	615 x 91 x 91	1
* HEMLOCK	CMB915H	915 x 91 x 91	1
* HEMLOCK	CMB1500H	1500 x 91 x 91	1

## Ball Cap CMC2 BALL CMC2HALF BALL



IMBER / FINISH	CODE	SIZE (mm)	QTY.
* HEMLOCK	CMC2H	132 x 85 x 85	1
* HEMLOCK	CMC2HHALF	132 x 85 x 40	1

## Pyramid Cap

FNC PYRAMID FNCHALF PYRAMID





TIMBER / FINISH	CODE	SIZE (mm)	QTY.
* HEMLOCK	FNCH	43 x 125 x 125	1
* HEMLOCK	FNCHHALF	43 x 125 x 57	1

## Accessories





PRODUCT DESCRIPTION	CODE	QTY.
Handrail Fixing Kit	NEWFIXKIT	1
Newel Wedge Splitter	WEDGE SPLITTER	1
Double-Ended Screw with Cover Button	DWL-SCREW	1








Visit our online planning service to help you and your customers. **cheshire mouldings.co.uk** 

Any questions?
Please call our technical helpline:
Freephone 0800 085 3475

E: LIT

Findacomprehensiverange of fitting guides at: cheshire mouldings.co.uk

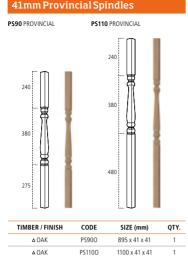
Benchmark Oak Benchmark Oak

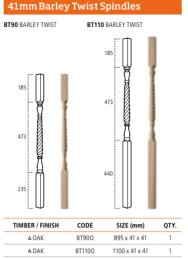


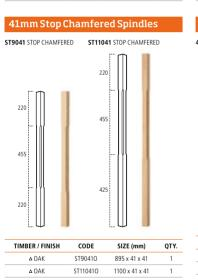
ED1100

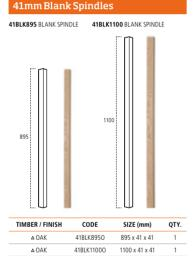
1100 x 41 x 41

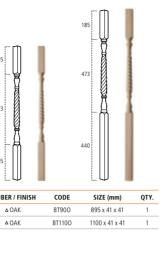
△ OAK














Plain Newel Turnings

CMN196HALF

CMN4300

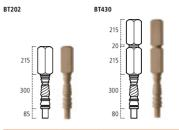
215

CMN196


CMN2020

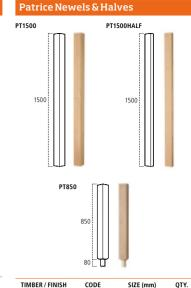
TIMBER / FINISH	CODE	SIZE (mm)	QTY
△ OAK	CMN1960	820 x 91 x 91	1
△ OAK	CMN1960HALF	820 x 91 x 43	1
△ OAK	CMN2020	595 x 91 x 91	1
△ OAK	CMN4300	870 x 91 x 91	1
△ OAK	NTOO	779 x 78 x 78	1
△ OAK	NTVO	1180 x 67 x 67	1





TIMBER / FINISH	CODE	SIZE (mm)	QTY.
△ OAK	BT1960	845 x 91 x 91	1
△ OAK	BT196OHALF	845 x 91 x 43	1
△ OAK	BT2020	600 x 91 x 91	1
△ OAK	BT4300	835 x 91 x 91	1





PT15000

PT15000HALE

PT8500

1500 x 91 x 91

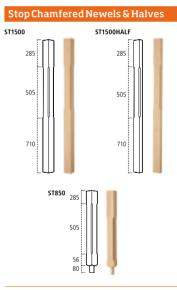
1500 x 91 x 41

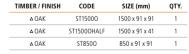
930 x 91 x 91

A OAK

∆ OAK

△ OAK









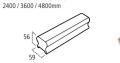




58

## 41mm Handrails

## HR2.441 / HR3.641 / HR4.241 HANDRAIL 41mm Groove




TIMBER / FINISH	CODE	SIZE (mm)	QTY.
OAK	HR2.4410	2400 x 56 x 59	1
OAK	HR3.6410	3600 x 56 x 59	1
OAK	HR4.2410	4200 x 56 x 59	1

## 32mm Handrails

## HR2.432 / HR3.632 / HR4.232 HANDRAIL 32mm Groove 2400 / 3600 / 4800mm





## 41mm Baserails

## BR2.441 / BR3.641 / BR4.241 BASERAIL 41mm Groove

2400 / 3600 / 4800mm






IIIVIBEK / FINISH	CODE	SIZE (MM)	QIT.
OAK	BR2.4410	2400 x 32 x 62	1
OAK	BR3.6410	3600 x 32 x 62	1
OAK	BR4.2410	4200 x 32 x 62	1

## 32mm Baserails

## BR2.432 / BR4.232 BASERAIL 32mm Groove





Visit our online planning service

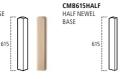
to help you and your customers.

cheshiremouldings.co.uk


## **Newel Bases**

## CMB615 NEWEL BASE

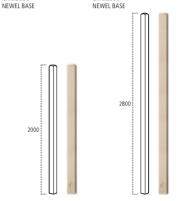
CMB2000







CMB2800



TIMBER / FINISH	CODE	SIZE (mm)	QTY.
△ OAK	CMB6150	615 x 91 x 91	1
△ OAK	CMB6150HALF	615 x 91 x 43	1
△ OAK	CMB9150	915 x 91 x 91	1
△ OAK	CMB15000	1500 x 91 x 91	1
△ OAK	CMB20000	2000 x 91 x 91	1
△ OAK	CMB28000	2800 x 91 x 91	1

Any questions?

Please call our technical helpline:

Freephone 0800 085 3475

## Ball Cap

## CMC2 BALL







TIMBER / FINISH	CODE	SIZE (mm)	QTY.
△ OAK	CMC20	132 x 85 x 85	1
△ OAK	CMC20HALF	132 x 85 x 40	1
BLISTER PACKED			
△ OAK	BCMC20	132 x 85 x 85	1
△ OAK	BCMC20HALF	132 x 85 x 40	1

## Pyramid Cap

FNC PYRAMID

FNCHALF PYRAMID





TIMBER / FINISH	CODE	SIZE (mm)	QTY.
△ OAK	FNCO	43 x 125 x 125	1
△ OAK	FNCOHALF	43 x 125 x 57	1
BLISTER PACKED			
△ OAK	BFNCO	43 x 125 x 125	1
△ OAK	BFNCOHALF	43 x 125 x 57	1

## Acorn Cap

## CMC3 ACORN

CMC3HALF ACORN





TIMBER / FINISH	CODE	SIZE (mm)	QTY.
△ OAK	CMC30	158 x 84 x 84	1
△ OAK	CMC30HALF	158 x 84 x 40	1

## Low Profile Flat Cap

FIT

LNC LOW PROFILE

LNCHALF LOW PROFILE





TIMBER / FINISH	CODE	SIZE (mm)	QTY.
△ OAK	LNCO	110 x 110 x 29	1
△ OAK	LNCOHALF	110 x 51 x 29	1

Find a comprehensive range of fitting guides at:

cheshiremouldings.co.uk

## Level Quarter Turn

## LQT11 LEVEL QUARTERTURN



TIMBER / FINISH	CODE	SIZE (mm)	QTY.
OAK	LQT110	175 x 175 x 56	1

## Level Quarter Turn Cap

## LQC20 LEVEL QUARTERTURN WITH CAP



IBER / FINISH	CODE	SIZE (mm)	QTY.
OAK	LQC200	185 x 185 x 57	1

## Tandem Cap





TIMBER / FINISH	CODE	SIZE (mm)	QTY.
OAK	TC200	230 x 85 x 56	1

## Opening Cap

## OC10



OAK



OC100

## 32mm & 41mm Up Easing

VE1232 UP EASING



TIMBER / FINISH	CODE	SIZE (mm)	QTY.
OAK	VE12320	230 x 80 x 56	1
OAK	VE120	230 x 80 x 56	1

UE1441

## 32mm & 41mm 90° Up Easing

UE1432





	M	
CODE	SIZE (mm)	QTY.
UE14320	175 x 75 x 56	1

## OΔK OAK UE140 175 x 75 x 56

## 32mm & 41mm Over Easing

QTY.


160 x 85 x 56

TIMBER / FINISH

OE1332 OVER EASING

0E13 OVER EASING





## 32mm & 41mm Goose Necks

## GF9832 GOOSE NECK - VERTICAL TURN GOOSE NECK - VERTICAL TURN



TIMBER / FINISH	CODE	SIZE (mm)	QTY.
OAK	GF98320	590 x 202 x 57	1
OAK	GF980	590 x 202 x 57	1

## Left & Right Hand Volute inc. Up Easing V30RH

RIGHT HAND VOLUTE

## V30LH LEFT HAND VOLUTE

INC. UP FASING



TIMBER / FINISH	CODE	SIZE (mm)	QTY.
OAK	V30LHO	240 x 200 x 57	1
OAK	V30RHO	240 x 200 x 57	1

## **Cover Buttons**

CBO COVER BUTTON



TIMBER / FINISH	CODE	SIZE (mm)	QTY.
OAK	CBO	28 x 28 x 11	1

## Accessories

DWL-SCREW DOWEL SCREW

NEWFIXKIT HANDRAII FIXING KIT



WEDGE SPLITTER WEDGE SPLITTER 70 x 27mm




PRODUCT DESCRIPTION	CODE	QTY.
Handrail Fixing Kit	NEWFIXKIT	1
Newel Wedge Splitter	WEDGE SPLITTER	1
Double-Ended Screw with Cover Button	DWL-SCREW	1





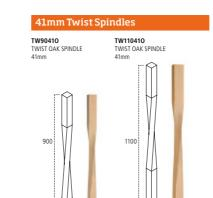
60



Any questions? Please call our technical helpline:

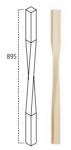
Freephone 0800 085 3475

CALL



## NEW Ready-to-paint Pine Range

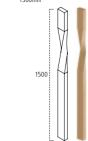
TW9041P TWIST PINE SPINDLE 41mm



TIMBER / FINISH	CODE	SIZE (mm)	QTY
OAK	TW90410	900 x 41 x 41	1
OAK	TW110410	1100 x 41 x 41	1
PINE	TW9041P	895 x 41 x 41	1

## NEW Twist Newels & Halves

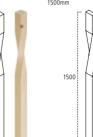
TW15000 TWISTED OAK NEWEL POST TW15000HALF TWISTED OAK HALF NEWEL POST

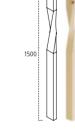




## NEW Ready-to-paint Pine Range

TW1500P TWISTED PINE NEWEL POST TW1500PHALF TWISTED PINE HALF NEWEL POST






TW850P TWISTED PINE STOREY MODULAR NEWEL




TIMBER / FINISH	CODE	SIZE (mm)	QTY.
△ OAK	TW15000	1500 x 90 x 90	1
△ OAK	TW15000HALF	1500 x 90 x 41	1
△ OAK	TW8500	795 x 90 x 90	1
PINE	TW1500P	1500 x 90 x 90	1
PINE	TW1500PHALF	1500 x 90 x 41	1
PINE	TW850P	795 x 90 x 90	1

Patrice Newels & Halves PT1500 PT1500HALF



TIMBER / FINISH	CODE	SIZE (mm)	QTY.
△ OAK	PT15000	1500 x 91 x 91	1
△ OAK	PT15000HALF	1500 x 91 x 41	1
△ OAK	PT8500	930 x 91 x 91	1

Benchmark Twist is compatible with Benchmark Oak and Pine Stairparts. See pages 59-63 for Oak and page 48-55 for Pine.





NEW ready-to-paint pine range



Visit our online planning service to help you and your customers.

cheshiremouldings.co.uk

Find a comprehensive range of fitting guides at:

cheshiremouldings.co.uk

FIT

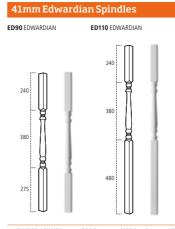
Benchmark White Primed Benchmark White Primed





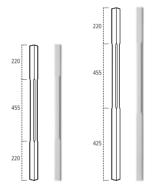







TIMBER / FINISH	CODE	SIZE (mm)	QTY.
WHITE PRIMED	ED90W	895 x 41 x 41	1
WHITE PRIMED	ED110W	1100 x 41 x 41	1

## 41mm Stop Chamfered Spindles ST9041 STOP CHAMFERED ST11041 STOP CHAMFERED




TIMBER / FINISH	CODE	SIZE (mm)	QTY.
WHITE PRIMED	ST9041W	895 x 41 x 41	1
WHITE PRIMED	ST11041W	1100 x 41 x 41	1

## 41mm Blank Spindles

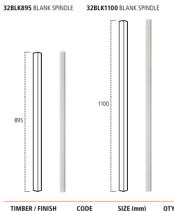


1100 x 41 x 41



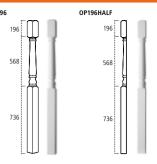
CODE	SIZE (mm)	QTY.
ST90W	895 x 32 x 32	1
ST11032W	1100 x 32 x 32	1
	ST90W	ST90W 895 x 32 x 32

## 32mm Blank Spindles



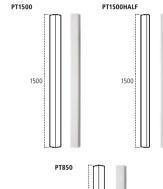
TIMBER / FINISH	CODE	SIZE (mm)	QTY.
△ WHITE PRIMED	32BLK895W	895 x 32 x 32	1
△ WHITE PRIMED	32BLK1100W	1100 x 32 x 32	1

## One Piece Newels & Halves



TIMBER / FINISH	CODE	SIZE (mm)	QTY.
△ WHITE PRIMED	OP196W	1500 x 91 x 91	1
△ WHITE PRIMED	OP196WHALF	1500 x 91 x 43	1

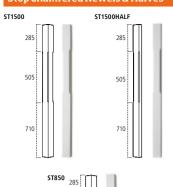
## Patrice Newels & Halves





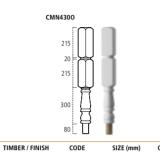


## Stop Chamfered Newels & Halves



TIMBER / FINISH	CODE	SIZE (mm)	OTY.
△ WHITE PRIMED	ST1500W	1500 x 91 x 91	1
△ WHITE PRIMED	ST1500WHALF	1500 x 91 x 41	1
△ WHITE PRIMED	ST850W	850 x 91 x 91	1

## Plain Newel Turnings CMN196 CMN2020 196 215 300 80 1



CMN202W

CMN430W

820 x 91 x 91

595 x 91 x 91

870 x 91 x 91

WHITE PRIMED

WHITE PRIMED

WHITE PRIMED

41mm Hand	irails		
HR2.441 / HR3.641 / HANDRAIL 41mm Groo 2400 / 3600 / 4800mm	ve		d
56		1	
TIMBER / FINISH	CODE	SIZE (mm)	QTY.
WHITE PRIMED	HR2.441W	2400 x 56 x 59	1
WHITE PRIMED	HR3.641W	3600 x 56 x 59	1




HR4.232W

4200 x 56 x 59

WHITE PRIMED





CODE

CMC2HALF BALL

Ball Cap

TIMBER / FINISH

CMC2 BALL





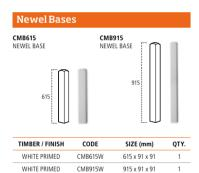
		()	٠
WHITE PRIMED	FNCW	43 x 125 x 125	1
WHITE PRIMED	FNCWHALF	43 x 125 x 57	1
BLISTER PACKED			
WHITE PRIMED	BFNCW	43 x 125 x 125	1
WHITE PRIMED	BFNCWHALF	43 x 125 x 57	1



WEDGE SPLITTER

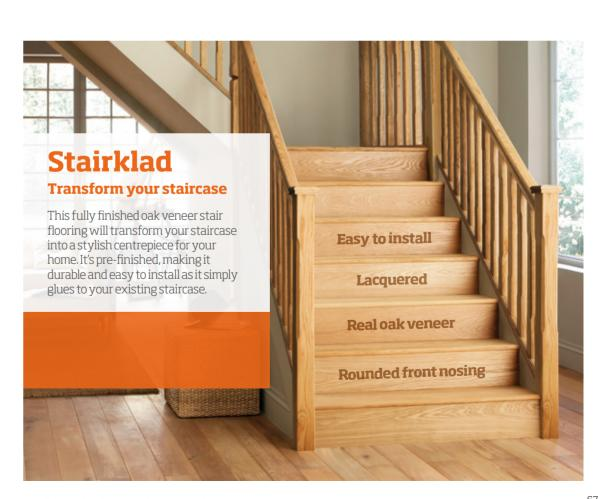
Newel Wedge Splitter

Double-Ended Screw with Cover Button DWL-SCREW

















Warwick Oak - Made to Order Warwick Oak - Made to Order

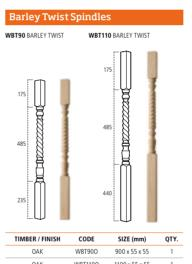


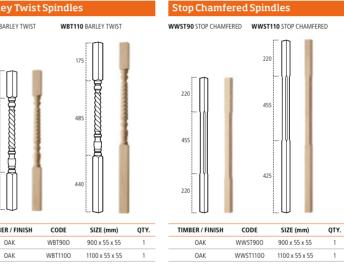


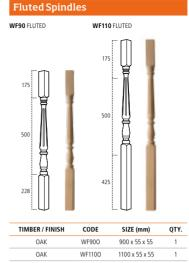














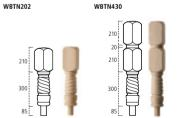
Classic Newel Turnings

WNT220HALF

WNT430

WNT220

WNT202

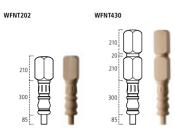












CODE	SIZE (mm)	QTY.
WFNT2200	870 x 115 x 115	1
WFNT2200HALF	870 x 115 x 55	1
WFNT2020	595 x 115 x 115	1
WFNT4300	825 x 115 x 115	1
	WFNT2200 WFNT2200HALF WFNT2020	WFNT2200 870 x 115 x 115 WFNT2200HALF 870 x 115 x 55 WFNT2020 595 x 115 x 115

## Ball Cap

WNC2 BALL CAP

WNC2HALF HALF BALL CAP



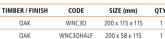
TIMBER / FINISH	CODE	SIZE (mm)	QTY.
OAK	WNC20	160 x 115 x 115	1
OAK	WNC20HALF	160 x 58 x 115	1

## Acorn Cap

WNC3 ACORN CAP








## **Newel Bases**







TIMBER / FINISH	CODE	SIZE (mm)	QTY.
OAK	WNB6500	650 x 115 x 115	1
OAK	WNB6500HALF	650 x 115 x 55	1
OAK	WDNB6500	650 x 115 x 115	1
OAK	WNB9500	950 x 115 x 115	1
OAK	WNB15000	1500 x 115 x 115	1
OAK	WNB20000	2000 x 115 x 115	1
OAK	WNB28000	2800 x 115 x 115	1

## 55mm Handrails

WHR2.455 / WHR3.655 / WHR4.255 HANDRAIL





TIMBER / FINISH	CODE	SIZE (mm)	QTY.
OAK	WHR2.4550	2400 x 70 x 92	1
OAK	WHR3.6550	3600 x 70 x 92	1
OAK	WHR4.2550	4200 x 70 x 92	1


## 55mm Baserails WBR2.455 / WBR3.655 / WBR4.2551





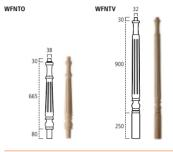
IMBER / FINISH	CODE	SIZE (mm)	QT
OAK	WBR2.4550	2400 x 30 x 88	1
OAK	WBR3.6550	3600 x 30 x 88	1
OAK	W/RP4 2550	4200 - 20 - 00	- 1

## Plain Newel Turnings



TIMBER / FINISH	CODE	SIZE (mm)	QTY.
OAK	WNTOO	799 x 84 x 84	1
OAK	WNTVO	1180 x 84 x 74	1

## Fluted Newel Turnings

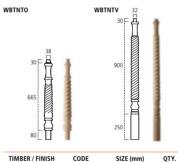


TIMBER / FINISH	CODE	SIZE (mm)	QTY.
OAK	WFNTOO	799 x 84 x 84	1
OAK	WFNTVO	1180 x 84 x 74	1

## **Barley Twist Newel Turnings**

ΟΔΚ

For sales and technical help call 0800 085 3475 or email enquiries@cheshiremouldings.co.uk



WBTNTOO

WRTNTVO

799 x 84 x 84

1180 x 84 x 74

## Level Quarter Turn

WLQT LEVEL QUARTERTURN



TIMBER / FINISH	CODE	SIZE (mm)	QTY.
△ OAK	WLQTO	200 x 200 x 70.5	1

## Level Quarter Turn Cap

WLQC LEVEL QUARTERTURN



TIMBER / FINISH	CODE	SIZE (mm)	QTY.
△ OAK	WLQCO	203 x 203 x 70.5	1

## Tandem Cap

WTC TANDEM CAP



CODE	SIZE (mm)	QTY.
WTCO	212 x 122 x 70.5	1
	2002	

## Opening Cap

WOC OPENING CAP



TIMBER / FINISH	CODE	SIZE (mm)	QTY.
OAK	WOCO	170 x 119 x 70.5	1

## WVE UP EASING



OAK	WVEO	240 x 90 x 92	1

## 90° Up Easing

**Up Easing** 

**WUE** 90° UP EASING



	nm) QTY.	SIZE (mm)	CODE	TIMBER / FINISH
△ OAK 245 x 100 x 92 1	0 x 92 1	245 x 100 x 92		△ OAK

## Over Easing

WOE OVER EASING



TIMBER / FINISH	CODE	SIZE (mm)	QTY.
△ OAK	WOEO	240 x 90 x 92	1

## Goose Necks

WGF

GOOSE NECK - VERTICAL TURN



TIMBER / FINISH	CODE	SIZE (mm)	QTY.
OAK	WGFO	590 x 205 x 91	1

## Left & Right Hand Volute

WVLH LEFT HAND VOLUTE

WVRH RIGHT HAND VOLUTE





TIMBER / FINISH	CODE	SIZE (mm)	QTY.
△ OAK	WVLHO	310 x 280 x 70.5	1
△ OAK	WVRHO	310 x 280 x 70.5	1











Find a comprehensive range of fitting guides at: cheshiremouldings.co.uk

PLAN

## Technical Information

<u>About Us</u>	74
Stairparts-Installation	75
Stairparts-Finishing	76
Stairparts - Infill Calculators	77
Terms & Conditions	78
Environment	79





About Us Stairparts - Installation

## We are the Number 1 Independent Manufacturer and Supplier of Stairparts, Decking Balustrading & Decorative and Architectural Mouldings.

Founded in 1988 in Warrington, Cheshire Mouldings stayed for 10 years before relocating to our current site in 1998. The Carney family founded the company with a simple idea in mind "To be the best".

## What Makes Us Special?

Our first class service, outstanding quality and extensive product range set Cheshire Mouldings apart from other companies in our sector. We always aim to be the best. And we believe we are.

Our customers know that whatever they buy from Cheshire Mouldings they are going to receive a top quality product. This confidence and trust has been built up over a number of years and is very important to us. We also carry a large amount of stock, which means we can offer our customers a fast, reliable service that delivers within five working days.

## Over 30 Years of Experience

Well after over 30 years of leading the way in fittings and fixtures you'd expect us to have gathered a huge amount of experience, and we have. We've supplied small independent businesses for many years and during this time we've built some great relationships and had many happy customers.

Over the last 5 years we have also started to supply a number of national retail giants and this has blessed us with a wealth of experience with meeting the demands of all sized businesses and we value them all, however large or small.





## Regulations & Standards

Timber stairparts from Cheshire Mouldings have been independently tested.

This means that they conform fully to the domestic requirements laid down by UK Building Regulations Part K, relating to guarding and resistance to horizontal force.

Relevant British Standards for compliance are BS585 Part 11989 and AMD 6510, concerning wooden stairs and their fixings; BS5395 Part 12010 about straight stairs; and BS6180 2011 with its code of practice for protective barriers.

## Domestic

As stated, the Cheshire Mouldings balustrade systems conform to domestic standards as set out in Building Regulations Part K.

This asserts that "The guarding should be able to resist a horizontal force of 0.36kN for each metre of length if it guards a private stairs".

Cheshire Mouldings spindles have also been tested in accordance with BS610.



**Private Stairs** are those for use in a single private dwelling. The maximum permitted rise is 220mm and a minimum going of the same 220mm.

**Assembly Stairs** or institutional stairs serve where a significant number of people gather. The maximum permitted rise is 150mm, the minimum going 280mm.

**All Other Stairs** must have a maximum rise of 190mm and a minimum going of 250mm.

Approved Document M deals with access and facilities, plus maximum rise of stairs, for disabled people.

**Rise and Going** relationship is detailed in Approved Document K, which informs you that twice the rise plus the going (2R+G) should be between 550mm and 700mm.

**Pitch** is the angle between the pitch line, or notional line connecting nosings, and the horizontal. Regulations state that the maximum pitch of domestic stairs must be 42°, semi-public stairs such as in factories and offices must be a maximum 38°, with stairs in fully public places a maximum of 33°.

**Handrails** are governed by Approved Document K. Flights of stairs must have a handrail on at least one side if they are under one metre wide and on both sides if they are a metre wide or bigger.

Handrails are not required beside the bottom two steps.

**Handrail heights** are 900mm minimum for domestic stairs and landings. but in public areas the handrail heights must be 900mm on stairs and 1100mm on landings.

**Balustrade openings** are also subject to Building Regulations. No opening should allow the passage through of a 100mm sphere.



Stairparts - Finishing Stairparts - Infill Calculators



## A Variety of Applications

There are many available options for finishing off your stairparts. The most commonly used are wood stains or dyes, protective wood stains, paint, varnish, oils, French polishing, and, for coarse grained wood, liming.

## Wood Stains or Dyes

Staining penetrates the wood and will enhance the colour. It can also neutralise natural colour variations in the timber.

Quick drying, stains or dyes are normally rubbed in along the grain with a cloth. Be aware that they will not seal the wood, so varnishing or polishing will be required as well.

## Varnish

There are clear, matt, satin and gloss varnishes, plus tinted versions, all providing you with a heat and water resistant, durable finish needing very little maintenance.

Coloured varnishes, however, do not penetrate the wood, so add one or two coats of clear varnish to help prevent colour loss.

## Liming

Liming – unslaked lime and water – comes into its own for coarse grained woods such as oak. When dry, it needs rubbing down with glasspaper, then coating with French polish, finally a coating of white polish.

An easier method involves mixing white matt emulsion with water, to about the consistency of milk, then brushing it on before sealing with two coats of satin varnish. Easily applied liming wax is also available.

## Protective wood stains

Unlike standard wood stains or dyes, the protective variety seals the wood.

Normally applied with a brush and because it is quick drying, further coats can be applied at approximately two-hourly intervals: but check the manufacturer's instructions.

## Oils

You can use oils to seal hardwood - not recommended for softwoods as they discolour and dirty too easily.

There's plenty of choice and application is straightforward, either by cloth or brush. Some will accept varnish for protection.

## Paint

New timber needs a coat of primer and at least one application of undercoat before the topcoat of gloss is added.

Use what is known as a knotting solution on any live knots.

Use what is known as a knotting solution on any live knots and resinous areas to prevent seepage through on to the finished surface.

## French Polish

Layers of French polishing, a mix of alcohol and shellac, will provide an excellent gloss finish, although it is easily scratched and damaged by liquids or anything hot.

Two-part plastic coating is a more hardwearing alternative, designed to provide resistance to scratches, liquids and heat.

Visit our easy-to-use online stairplanning service at : www.cheshiremouldings.co.uk

## Infill calculators for Reflections, Iron & Clarity stair ranges

## 1. How many Iron spindles will I need?

## On stairs -

Measure distance between posts and divide by 125.



## On landing -

Measure distance between posts and divide by 90.



## 2. How many glass panels will I need?

Tables below show min/max spans for Clarity and Reflections panels for both stairs and landing.

 $Please \ note-any \ balustrade \ run \ longer \ than \ 2400mm \ between \ post \ centres \ will \ require \ an intermediate \ newel \ positioned \ at \ mid \ point.$ 

## **Clarity Stairs**

Pitch	1 Panel		2 Panels		3 Panels		4Panels		5 Panels		6 Panels	
PILCII	Min(mm)	Max(mm)	Min (mm)	Max(mm)	Min (mm)	Max(mm)	Min(mm)	Max(mm)	Min (mm)	Max(mm)	Min(mm)	Max(mm)
38°	305	460	584	817	863	1175	1142	1531	1421	1889	1700	2246
39°	309	465	592	827	875	1189	1158	1550	1441	1912	1724	2273
40°	313	467	600	831	888	1195	1175	1560	1462	1924	1749	2288
41°	318	469	609	836	901	1200	1192	1570	1484	1937	1775	2304
42°	323	471	619	841	915	1211	1211	1581	1507	1951	1803	2321
43°	328	473	629	847	930	1220	1231	1593	1531	1967	1832	2340
44°	334	476	639	853	945	1229	1251	1606	1557	1983	1863	2360
45°	339	478	651	859	962	1239	1273	1620	1584	2000	1895	2380

## **Clarity Landing**

1 Panel		2 Panels		3 Panels		4 Panels		5 Panels		6 Panels		7 Panels		8 Panels	
Min (mm)	Max(mm)	Min(mm)	Max(mm)	Min (mm)	Max(mm)	Min(mm)	Max(mm)	Min (mm)	Max(mm)	Min(mm)	Max(mm)	Min (mm)	Max(mm)	Min(mm)	Max(mm)
240	392	460	688	680	984	900	1280	1120	1576	1340	1872	1560	2168	1780	2464

## **Reflections Stairs**

Pitch	1Panel		2Panels		3 Panels		4 Panels		5 Panels		6 Panels	
PILLII	Min(mm)	Max(mm)	Min (mm)	Max(mm)	Min (mm)	Max(mm)	Min(mm)	Max(mm)	Min (mm)	Max(mm)	Min(mm)	Max(mm)
40°	392	535	731	946	1070	1358	1410	1769	1749	2180	2089	2591
41°	398	544	742	962	1087	1378	1431	1795	1776	2213	2120	2630
42°	404	552	754	976	1103	1399	1453	1823	1803	2247	2153	2671
43°	410	561	766	991	1121	1422	1477	1853	1832	2283	2188	2714
44°	417	570	778	1008	1140	1446	1501	1884	1863	2322	2224	2759

## Reflections Landing

1	1Panel		2 Panels		3 Panels		4 Panels		5 Panels		6 Panels		7 Panels		8 Panels	
Max(m	m) Max(mm)	Max(mm)	Max(mm)	Max(mm)	Max(mm)	Max(mm)	Max(mm)	Max(mm)	Max(mm)	Max(mm)	Max(mm)	Max(mm)	Max(mm)	Max(mm)	Max(mm)	
300	410	560	725	820	1040	1080	1355	1340	1670	1600	1985	1860	2300	2120	2615	

Terms & Conditions Environment

Wherever possible, Cheshire Mouldings products are manufactured from solid timber, although in a small number of cases we do finger-joint pieces in order to enhance a products strength and/or stability or to reduce environmental impact. Timber is a natural material and colours may vary between components.

Cheshire Mouldings fully support and are able to supply FSC® certified products originating from responsibly managed forests. We are also able to supply PEFC certified products from sustainable sources.

Detail of which products are certified under each scheme are listed on your invoice.


All products are subject to availability. The certification status of any product may change.

As timber is a natural product, colours can vary between different components in our range.

We use metric dimensions for all the products listed in this brochure.

Whilst every care has been taken to ensure the information contained within this Trade Product Guide is accurate, with our ever increasing product offering errors may occur. Cheshire Mouldings reserve the right to amend prices and details at any time.

Our price list will be updated on a regular basis.



## Returns Policy for Saleable Product

All returns to Cheshire Mouldings are subject to a restocking charge. The request for the return must be received within 28 days of delivery. The charge is the higher of £45 or 30% of the goods value.

Please note we cannot accept returns for 'customer order only' products. Cut Sheets, Glass Panels and Acoustic Panels can't be returned.

All orders refused due to late cancellation of the order are also subject to the restocking charge.

Cheshire Mouldings has a policy of continuous product development and improvement. Whilst information is correct at the time of going to press, we reserve the right to make changes without notice. E&OE.

FSC® certified products available upon request.









 ${\sf FIRA}\ tested.\ Details\ available\ on\ request.$ 







## Supporting sustainable timber production

Our products are not only beautifully made; they're also sustainably sourced. We are committed to supporting sustainable harvesting practices and responsible supply chains. We collaborate with our suppliers to ensure the highest standards are met.

## Committed to sustainable product construction

We are constantly working to lower our carbon footprint and invest in environmentally friendly production techniques. A high proportion of our products are manufactured on our 150,000sq ft site in St. Helen's. We adhere to the UK Timber Regulations and follow a strict Environmental Code of Conduct.





## Proud of our certifications

Most of our products are made from timber sourced in sustainable and responsibly managed forests. As well as quality, safety is also paramount at Cheshire Mouldings. We are members of the British Safety Council and ISO 9001 compliant. All of our stair parts and decking balustrades are tested to FIRA Gold Certification.














Technical Helpline:
Freephone 0800 085 3475



Follow us for all the latest news and updates